

# FMC0101058-72 DATA SHEET

## N Male to N Male Cable RG-58 Coax in 72 Inch

## **Electrical Specifications**

Min	Тур	Max	Units			
DC		1,000	MHz			
	1.35:1					
	66		%			
30	).8 [101.C	pF/ft [pF/m]				
	DC	DC 66	DC 1,000 1.35:1			

### **Mechanical Specifications**

**Cable Assembly** 

Length 72 in [182.88 cm]

Cable

Cable Type **RG-58** Impedance 50 Ohms Inner Conductor Type Solid Inner Conductor Material and Plating Copper, Tin PΕ

Dielectric Type Number of Shields Shield Layer 1

Tinned Copper Braid Jacket Material PVC, Black

Jacket Diameter 0.195 in [4.95 mm]

#### **Connectors**

Description	Connector 1	Connector 2		
Туре	N Male	N Male		
Impedance	50 Ohms	50 Ohms		
Configuration	Straight	Straight		
Contact Material & Plating	Brass, Gold	Brass, Gold		
Contact Plating Spec.	MIL-G-45204	MIL-G-45204		
Dielectric Type	PTFE	PTFE		
Body Material & Plating	Brass, Nickel	Brass, Nickel		
Body Plating Spec.	QQ-N-290	QQ-N-290		
· · · · · · · · · · · · · · · · · · ·				

## **Environmental Specifications**

**Temperature** 

-55 to +155 deg C Operating Range

**Compliance Certifications** (visit www.FairviewMicrowave.com for current document)

#### **Plotted and Other Data**

Notes:



## **Configuration:**

- N Male
- N Male
- RG-58

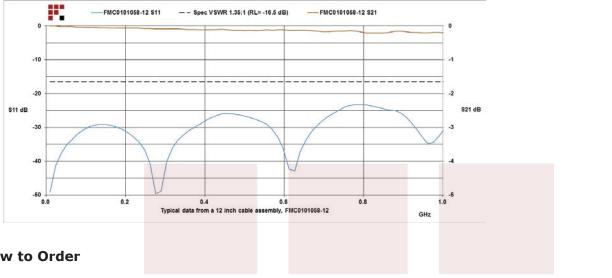
Fairview Microwave 1130 Junction Dr. #100 Allen, TX 75013

Tel: 1-800-715-4396 / (972) 649-6678

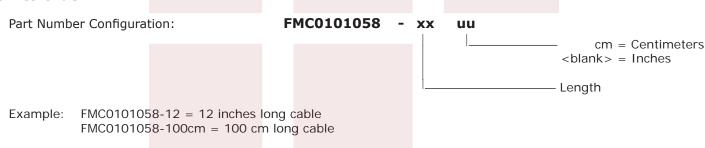
Fax: (972) 649-6689 www.fairviewmicrowave.com sales@fairviewmicrowave.com



#### **Typical Performance Data**



#### **How to Order**



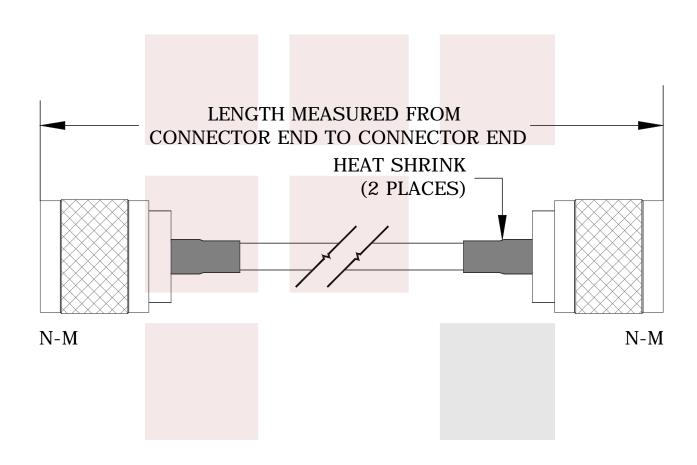
N Male to N Male Cable RG-58 Coax in 72 Inch from Fairview Microwave has same day shipment for domestic and International orders. Our RF, microwave and fiber optic products maintain a 99% availability and are part of the broadest selection in the industry.

Click the following link to obtain additional part information: N Male to N Male Cable RG-58 Coax in 72 Inch FMC0101058-72

URL: http://www.fairviewmicrowave.com/n-male-n-male-cable-rg58cu-coax-fmc0101058-72-p.aspx

The information contained in this document is accurate to the best of our knowledge and representative of the part described herein. It may be necessary to make modifications to the part and/or the documentation of the part, in order to implement improvements. Fairview Microwave reserves the right to make such changes as required. Unless otherwise stated, all specifications are nominal. Fairview Microwave does not make any representation or warranty regarding the suitability of the part described herein for any particular purpose, and Fairview Microwave does not assume any liability arising out of the use of any part or documentation.





FAIRVIEW MICROWAVE INC. ALLEN, TX 75013 WWW.FAIRVIEWMICROWAVE.COM	NOTES: 1. UNLESS OTHERWISE SPECIFIED ALL DIMENSIONS ARE NOMINAL. 2. ALL SPECIFICATIONS ARE SUBJECT TO CHANGE WITHOUT NOTICE AT ANY TIME. 3. DIMENSIONS ARE IN INCHES [mm].					
N Male to N Male Cable RG-58 Coax in 72 Inch	DWG NO FMC0101058			CAGE CODE 3FKR5		
	CAD FILE 101014	SHEET	SCALE	N/A	SIZE A	5568