

# **FMC0202315-10 DATA SHEET**

# SMA Male to SMA Male Cable RG-316 Coax in 10 Inch

The SMA male to SMA male 10 inch cable using RG-316 coax, part number FMC0202315-10, from Fairview Microwave is in-stock and ships same day. This Fairview SMA to SMA cable assembly has a male to male gender configuration with 50 ohm flexible RG-316 coax. Fairview Microwave's flexible RF cable assemblies are ideal for applications where tight bends and continual flexure are required. The FMC0202315-10 SMA male to SMA male cable assembly operates to 3 GHz.

Custom versions of most RF cable assemblies can be built and shipped same day. Custom cable assembly lengths can be obtained by specifying the desired length on the web site at time of order or by contacting a sales representative. Other RF cable assembly value added services including connector orientation or clocking, heat shrink booting and labeling are also available. RF testing can also be performed to document the electrical performance of your cable assembly.

# **Electrical Specifications**

Description	Min	Т	ур	Max	ι	Inits
Frequency Range	DC			3		GHz
VSWR				1.35:1		
Velocity of Propagation		-	70			%
Capacitance		32 [1	04.99]		pF/f	t [pF/m]
DC Current				3	A	mps

### **Mechanical Specifications**

#### **Cable Assembly**

Length\* 10 in [254 mm]
Weight 0.0276 lbs [12.52 g]

Cable

Cable Type Impedance Inner Conductor Type

Inner Conductor Material and Plating

Dielectric Type Number of Shields Shield Layer 1 Jacket Material

Jacket Material

Jacket Diameter

Repeated Minimum Bend Radius

RG-316 50 Ohms Stranded Copper, Silver

PTFE

Silver Plated Copper Braid

FEP, Tan

0.098 in [2.49 mm]

10 in [254 mm]



# **Configuration:**

- SMA Male
- SMA Male
- RG-316

## Features:

- Max Frequency 3 GHz
- 70% Phase Velocity
- FEP Jacket

# **Applications:**

- General Purpose
- · Laboratory Use

Fairview Microwave 301 Leora Ln., Suite 100 Lewisville, TX 75056 Tel: 1-800-715-4396 / (972) 649-6678 Fax: (972) 649-6689

www.fairviewmicrowave.com sales@fairviewmicrowave.com





#### **Connectors**

Description	Connector 1	Connector 2					
Туре	SMA Male	SMA Male					
Impedance	50 Ohms	50 Ohms					
Contact Material & Plating	Brass, Gold	Brass, Gold					
Contact Plating Spec.	50µ in. minimum	50μ in. minimum					
Dielectric Type	Teflon	Teflon					
Body Material & Plating	Brass, Nickel	Brass, Nickel					
Body Plating Spec.	100µ in. minimum	100µ in. minimum					
Hex Size	5/16 inch	5/16 inch					
Torque	4 in-lbs 0.45 Nm	4 in-lbs 0.45 Nm					

Mechanical Specification Notes:

# **Environmental Specifications**

**Temperature** 

Operating Range

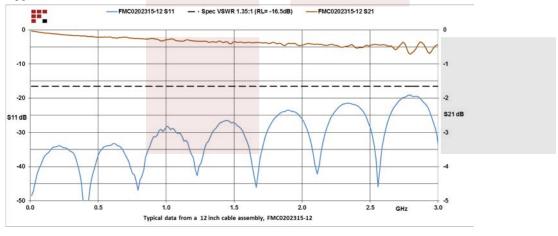
-65 to +165 deg C

## **Compliance Certifications** (see product page for current document)

### **Plotted and Other Data**

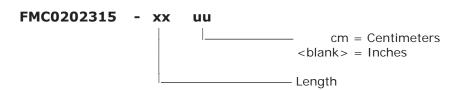
Notes:

#### **Typical Performance Data**



#### **How to Order**

Part Number Configuration:



Example: FMC0202315-12 = 12 inches long cable

FMC0202315-100cm = 100 cm long cable

<sup>\*</sup>All cable assemblies have a length tolerance of 1.5% or  $\pm$  3/8", whichever is greater.





SMA Male to SMA Male Cable RG-316 Coax in 10 Inch from Fairview Microwave has same day shipment for domestic and International orders. Our RF, microwave and fiber optic products maintain a 99% availability and are part of the broadest selection in the industry.

Click the following link to obtain additional part information: SMA Male to SMA Male Cable RG-316 Coax in 10 Inch FMC0202315-10

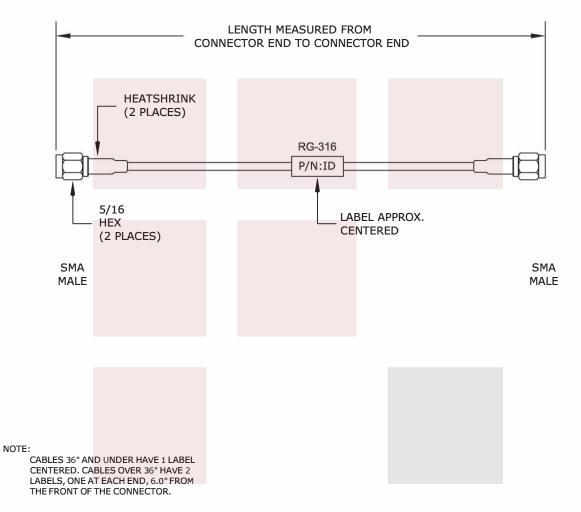
The information contained in this document is accurate to the best of our knowledge and representative of the part described herein. It may be necessary to make modifications to the part and/or the documentation of the part, in order

URL: https://www.fairviewmicrowave.com/sma-male-sma-male-cable-rg316-coax-fmc0202315-10-p.aspx

to implem	ent improvements	. Fairview	Microw	ave reserve	es the righ	nt to mak	e such	changes	as req	uired. l	Inless	otherwise
	specifications are											
suitability	of the part describ	oed herein	for any	/ particular	purpose,	and Fair	view M	icrowave	does	not assu	ıme ar	ny liability
arising ou	t of the use of any	part or do	cument	ation.								







How To Order			t # Ext.	Length In Inches		Part # Ext.		Length In Centime		meters
Part Number Configuration	Examples	-12		12"	[	-25cm	2	25cm		
FMC zzzzzzz - XX uu	FMC000-100	-24		24"		-50cm		50cm		
cm = Centimeters < Blank > = Inches	FMC000-100cm	-36		36"		-75cm		75cm		
		-48		48"		-100cm	m 100cm			
		-60		60"		-125cm	1	25cm		
Length		-xx	ė.	Custom Lei	Custom Length		Custom L		n Length	
FAIRVIEW MICROWAY ALLEN, TX 75013 WWW.FAIRVIEWMICROWAVE.COM		NOTES:  1. UNLESS OTHERWISE SPECIFIED ALL DIMENSIONS ARE NOMINAL.  2. ALL SPECIFICATIONS ARE SUBJECT TO CHANGE WITHOUT NOTICE AT ANY TIME.  3. DIMENSIONS ARE IN INCHES [mm].								
SMA Male to SMA Male Cable RG-316 Co	ov in 10 Inc	h	DWG NO	FMC	020231	5		CAGE C		FKR5
DIVIA IVIALE TO SIVIA IVIALE CADLE RG-3 TO CO	<i>,</i> 11	CAD FILE	092514	SHEET		SCAL	E N/A	SIZE A	150	