

Low Loss SMA Male to BNC Male Cable LMR-240 Coax in 36 Inch with Times Microwave Connectors with LF Solder

The SMA male to BNC male 36 inch cable using LMR-240 coax, part number FMC0208240LF-36, from Fairview Microwave is in-stock and ships same day. This Fairview SMA to BNC cable assembly has a male to male gender configuration with 50 ohm flexible LMR-240 coax. Fairview Microwave's flexible RF cable assemblies are ideal for applications where tight bends and continual flexure are required. The FMC0208240LF-36 SMA male to BNC male cable assembly operates to 2.5 GHz. The double shielding of this Fairview cable assembly provides excellent shielding effectiveness of better than 90 dB.

Custom versions of most RF cable assemblies can be built and shipped same day. Custom cable assembly lengths can be obtained by specifying the desired length on the web site at time of order or by contacting a sales representative. Other RF cable assembly value added services including connector orientation or clocking, heat shrink booting and labeling are also available. RF testing can also be performed to document the electrical performance of your cable assembly.

Electrical Specifications

| Description | | Min | Typ Max | | Max | Units | |
|-------------------------------|--|--------------|---------|-----------------|--------|-------|----------|
| Frequency Range | | DC | | | 2.5 | | GHz |
| VSWR | | | | | 1.35:1 | | |
| Velocity of Propagation | | | 8 | 34 | | | % |
| RF Shielding | | 90 | | | | | dB |
| Capacitance | | | 24.2 | [79.4] | | pF/ft | : [pF/m] |
| Inductance | | | 0.06 | [0.2] | | uH/ft | : [uH/m] |
| DC Resistance Inner Conductor | | 3.2 [10.5] | | Ω/1000ft [Ω/Km] | | | |
| DC Resistance Outer Conductor | | 3.89 [12.76] | | Ω/1000ft [Ω/Km] | | | |
| | | | | | | | |

Mechanical Specifications

Cable Assembly

Length*

Cable

Cable Type
Impedance
Inner Conductor Type
Inner Conductor Material and Plating
Dielectric Type
Number of Shields
Shield Layer 1
Shield Layer 2
Jacket Material
Jacket Diameter

36 in [914.4 mm]

LMR-240

50 Ohms
Solid
Copper
PE (F)
2
Tinned Copper
Aluminum Tape
PE, Black
0.24 in [6.1 mm]

FMC0208240LF-36 DATA SHEET



Configuration:

- SMA Male
- BNC Male
- LMR-240

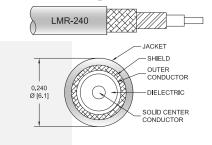
Features:

- Max Frequency 2.5 GHz
- Shielding Effectivity > 90 dB
- 84% Phase Velocity
- Double Shielded
- PE Jacket

Applications:

- General Purpose
- Laboratory Use

Cable Diagram:



Fairview Microwave 301 Leora Ln., Suite 100 Lewisville, TX 75056 Tel: 1-800-715-4396 / (972) 649-6678 Fax: (972) 649-6689 www.fairviewmicrowave.com

sales@fairviewmicrowave.com





Connectors

| Description | Connector 1 | Connector 2 |
|---------------------------------|------------------------|------------------|
| Туре | SMA Male | BNC Male |
| Configuration | Straight | Straight |
| Impedance | 50 Ohms | 50 Ohms |
| Contact Material & Plating | Beryllium Copper, Gold | Brass, Gold |
| Dielectric Type | PTFE | PTFE |
| Body Material & Plating | Brass, Tri-Metal | Brass, Tri-Metal |
| Coupling Nut Material & Plating | g Brass, Tri-Metal | |
| Hex Size | 5/16 inch | |

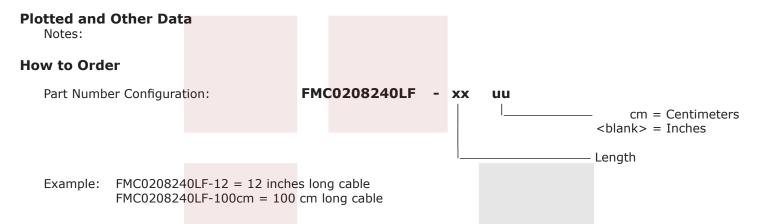
Environmental Specifications

Temperature

Operating Range

-65 to +85 deg C

Compliance Certifications (see product page for current document)



Low Loss SMA Male to BNC Male Cable LMR-240 Coax in 36 Inch with Times Microwave Connectors with LF Solder from Fairview Microwave has same day shipment for domestic and International orders. Our RF, microwave and millimeter wave products maintain a 99% availability and are part of the broadest selection in the industry.

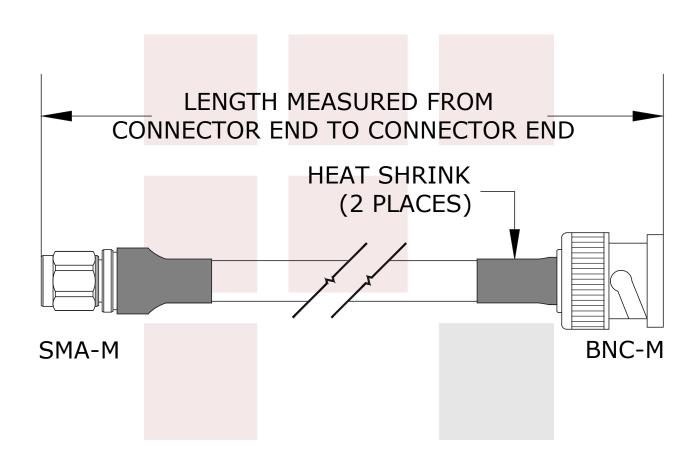
Click the following link to obtain additional part information: Low Loss SMA Male to BNC Male Cable LMR-240 Coax in 36 Inch with Times Microwave Connectors with LF Solder FMC0208240LF-36

URL: https://www.fairviewmicrowave.com/standard-sma-male-bnc-male-cable-lmr240-coax-fmc0208240lf-36-p.aspx

The information contained in this document is accurate to the best of our knowledge and representative of the part described herein. It may be necessary to make modifications to the part and/or the documentation of the part, in order to implement improvements. Fairview Microwave reserves the right to make such changes as required. Unless otherwise stated, all specifications are nominal. Fairview Microwave does not make any representation or warranty regarding the suitability of the part described herein for any particular purpose, and Fairview Microwave does not assume any liability arising out of the use of any part or documentation.

301 Leora Ln., Suite 100, Lewisville, TX 75056 | Tel: 1-800-715-4396 / (972) 649-6678 / Fax: (972) 649-6689





| FAIRVIEW MICROWAVE INC. ALLEN, TX 75013 WWW.FAIRVIEWMICROWAVE.COM | NOTES: 1. UNLESS OTHERWISE SPECIFIED ALL DIMENSIONS ARE NOMINAL. 2. ALL SPECIFICATIONS ARE SUBJECT TO CHANGE WITHOUT NOTICE AT ANY TIME. 3. DIMENSIONS ARE IN INCHES [mm]. | | | | | | |
|--|---|-------|-------|-----------------|--------|------|--|
| Low Loss SMA Male to BNC Male Cable LMR-240 Coax in 36 Inch with Times Microwave Connectors with LF Solder | DWG NO FMC0208240LF | | | CAGE CODE 3FKR5 | | | |
| | CAD FILE 101514 | SHEET | SCALE | N/A | SIZE A | 5568 | |