

FMCA1251-36 DATA SHEET

Low Loss N Male to SMA Female Cable LL142 Coax in 36 Inch with LF Solder

The type N male to SMA female 36 inch cable using LL142 coax, part number FMCA1251-36, from Fairview Microwave is in-stock and ships same day. This Fairview type N to SMA cable assembly has a male to female gender configuration with 50 ohm flexible LL142 coax. Fairview Microwave's flexible RF cable assemblies are ideal for applications where tight bends and continual flexure are required. The FMCA1251-36 type N male to SMA female cable assembly operates to 18 GHz. The triple shielding of this Fairview cable assembly provides excellent shielding effectiveness of better than 95 dB. Fairview High performance test cables boast 83% phase velocity and offer excellent low loss performance up to 18 GHz. The FMCA1251 cable assemblies use durable stainless steel connectors and an FEP jacket. The connector/cable interface has double heat-shrink booting which provides added strain relief while increasing the durability of the cable assembly. The low attenuation per foot in a 0.195 inch diameter cable creates a cable that has good flexibility while offering industry leading loss characteristics. All FMCA1251 cable assemblies are 100% RF tested to ensure the VSWR and insertion loss specifications meet or exceed Fairview's published electrical specifications.

Custom versions of most RF cable assemblies can be built and shipped same day. Custom cable assembly lengths can be obtained by specifying the desired length on the web site at time of order or by contacting a sales representative. Other RF cable assembly value added services including connector orientation or clocking, heat shrink booting and labeling are also available. RF testing can also be performed to document the electrical performance of your cable assembly.

Electrical Specifications

Description	Min	Тур	Max	Units	
Frequency Range	DC		18	GHz	
VSWR			1.35:1		
Return Loss			16.54	dB	
Insertion Loss			1.62	dB	
Velocity of Propagation		83		%	
RF Shielding	95			dB	
Capacitance		25 [82.02]		pF/ft [pF/r	n]

Performance by Frequency

Description	F1	F2	F3	F4	F5	Units
Frequency	1	2	4.5	9	18	GHz
Insertion Loss (Max.)	0.72	0.84	1.02	1.29	1.62	dB
Insertion Loss (Typ.)	0.63	0.72	0.9	1.11	1.41	dB

Mechanical Specifications

Cable Assembly Length* Weight

36 in [914.4 mm] 0.875 lbs [396.89 g]



Configuration:

- N Male
- SMA Female
- LL142

Features:

- Max Frequency 18 GHz
- Shielding Effectivity > 95 dB
- 83% Phase Velocity
- Triple Shielded
- FEP Jacket
- 83% Velocity of Propagation (Vop)
- Shielding effectiveness >95 dB
- Maximum VSWR is < 1.35:1 to 18 GHz
- Minimum Bend Radius of 1 inch
- Operating Temperature range of -55 to +125°C
- 100% RF Tested
- Custom lengths available

Applications:

- General Purpose
- Laboratory Use
- Long Run coaxial cable applications
- Antenna testing
- Low loss system cables

Fairview Microwave 301 Leora Ln., Suite 100 Lewisville, TX 75056 Tel: 1-800-715-4396 / (972) 649-6678 Fax: (972) 649-6689 www.fairviewmicrowave.com sales@fairviewmicrowave.com Fairview Microwave



FMCA1251-36 DATA SHEET

Cable

Cable Type
Impedance
Inner Conductor Type
Inner Conductor Material and Plating
Dielectric Type
Number of Shields
Shield Layer 1
Shield Layer 2
Shield Layer 3
Jacket Material
Jacket Diameter

LL142 50 Ohms Solid Copper, Silver PTFE 3 Silver Plated Copper Tape Aluminum Polyester Silver Plated Copper Wire FEP, Green 0.195 in [4.95 mm]

One Time Minimum Bend Radius

1 in [25.4 mm]

Connectors

Description	Connect	or 1	Connecto	or 2
Туре	N Mal	e	SMA Fem	ale
Impedance	50 Ohr	ns	50 Ohm	s
Contact Material & Plating	Beryllium Cop	per, Gold	Beryllium Copp	er, Gold
Contact Plating Spec.	ASTM-B488, 5	50µ In <mark>ch.</mark>	ASTM-B488, 50µ II	n. Minimu
Dielectric Type	PTFE		PTFE	
Outer Cond Material & Plati	ing		Passivated Stain	ess Steel
Outer Cond Plating Spec.			SAE-AMS-2	700
Body Material & Plating	Passivated Stair	nless Stee	Passivated Stain	ess Steel
Body Plating Spec.			SAE-AMS-2	700
Coupling Nut Material & Pla	iting Passivated Stair	nless Stee	5	
Coupling Nut Plating Spec.	SAE-AMS-	2700		
Hex Size	3/4 Inc	ch		
Torque	14 in-lbs 1.	58 Nm		

Environmental Specifications

Temperature Operating Range

-55 to +125 deg C

Compliance Certifications (see product page for current document)


Plotted and Other Data

Notes:

• Values at 25°C, sea level.

How to Order

Part Number Configuration:



Example: FMCA1251-12 = 12 inches long cable FMCA1251-100cm = 100 cm long cable

301 Leora Ln., Suite 100, Lewisville, TX 75056 | Tel: 1-800-715-4396 / (972) 649-6678 / Fax: (972) 649-6689






Low Loss N Male to SMA Female Cable LL142 Coax in 36 Inch with LF Solder from Fairview Microwave has same day shipment for domestic and International orders. Our RF, microwave and millimeter wave products maintain a 99% availability and are part of the broadest selection in the industry.

Click the following link to obtain additional part information: Low Loss N Male to SMA Female Cable LL142 Coax in 36 Inch with LF Solder FMCA1251-36

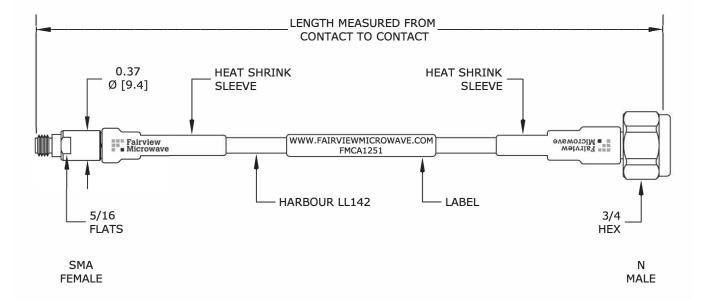
URL: https://www.fairviewmicrowave.com/low-loss-n-male-sma-female-cable-ll142-coax-fmca1251-36-p.aspx



301 Leora Ln., Suite 100, Lewisville, TX 75056 | Tel: 1-800-715-4396 / (972) 649-6678 / Fax: (972) 649-6689







NOTE:

LABEL FOR CABLE LENGTHS 48" OR SHORTER TO BE CENTERED. LONGER THAN 48" WILL BE 6" AWAY FROM CONNECTOR.

FAIRVIEW MICROWAVE INC. ALLEN, TX 75013 WWW.FAIRVIEWMICROWAVE.COM	NOTES: 1. UNLESS OTHERWISE SPECIFIED ALL DIMENSIONS ARE NOMINAL. 2. ALL SPECIFICATIONS ARE SUBJECT TO CHANGE WITHOUT NOTICE AT ANY TIME. 3. DIMENSIONS ARE IN INCHES [mm].					
^{TITLE} Low Loss N Male to SMA Female Cable LL142 Coax in 36 Inch with LF Solder	DWG NO FMCA1251			CAGE CODE 3FKR5		
	CAD FILE 072216	SHEET	SCAL	E N/A	SIZE A	2233

301 Leora Ln., Suite 100, Lewisville, TX 75056 | Tel: 1-800-715-4396 / (972) 649-6678 / Fax: (972) 649-6689