

Low Loss Test RA N Male to N Female Cable LL335i Coax in 24 Inch with LF Solder

The RA type N male to type N female 24 inch cable using LL335i coax, part number FMCA1280-24, from Fairview Microwave is in-stock and ships same day. This Fairview type N to type N cable assembly has a male to female gender configuration with 50 ohm flexible LL335i coax. Fairview Microwave's flexible RF cable assemblies are ideal for applications where tight bends and continual flexure are required. The FMCA1280-24 type N male to type N female cable assembly operates to 18 GHz. The right angle type N interface on the LL335i cable allows for easier connections in tight spaces. The triple shielding of this Fairview cable assembly provides excellent shielding effectiveness of better than 95 dB. The FMCA1280 high performance test cable's 0.3 inch diameter and 83% phase velocity offer very low loss performance up to 18 GHz. The durable stainless steel connectors and FEP jacket provide a cost effective design ideal for test environments where a rugged cable assembly is required. The series is offered with Type N, TNC, and SMA connectors all rated to 18 GHz. A heavy duty boot provides improved strain relief and adds to the durability of the cable assemblies. These cable assemblies are built using a double shielded flexible cable, providing excellent shielding effectiveness of greater than 95 dB. All FMCA1280 cable assemblies are 100% continuity and RF tested to published specifications. Custom lengths are built to order and shipped same day.

Custom versions of most RF cable assemblies can be built and shipped same day. Custom cable assembly lengths can be obtained by specifying the desired length on the web site at time of order or by contacting a sales representative. Other RF cable assembly value added services including connector orientation or clocking, heat shrink booting and labeling are also available. RF testing can also be performed to document the electrical performance of your cable assembly.

Electrical Specifications

Description	Min	Тур	Max	Units
Frequency Range	DC		18	GHz
VSWR			1.4:1	
Velocity of Propagation		83		%
RF Shielding	95			dB
Capacitance		25 [82.02]		pF/ft [pF/m]

Performance by Frequency

Description	F1	F2	F3	F4	F5	Units
Frequency	1	2	4.5	9	18	GHz
Insertion Loss (Max.)	0.32	0.36	0.44	0.56	0.72	dB
Insertion Loss (Typ.) Power Handling (Max.)	0.3 1,800	0.34 1,200	0.4 900	0.5 650	0.64 400	dB W

Mechanical Specifications

Cable Assembly Length*

24 in [609.6 mm]

FMCA1280-24 DATA SHEET



Configuration:

- N Male Right Angle
- N Female
- LL335i

Features:

- Max Frequency 18 GHz
- Shielding Effectivity > 95 dB
- 83% Phase Velocity
- Triple Shielded
- FEP Jacket
- 83% Velocity of Propagation
- Shielding effectiveness 95 dB
- Maximum VSWR is 1.40:1 to 18 GHz
- Minimum Bend Radius of 1.5 inches
- Operating Temperature range of -55 to +125 °C
- Same day shipment of custom lengths
- 100% Continuity and RF tested

Applications:

- General Purpose
- Test & Measurement
- Laboratory Use
- General Purpose
- Test & Measurement
- Laboratory Use

Fairview Microwave 301 Leora Ln., Suite 100 Lewisville, TX 75056 Tel: 1-800-715-4396 / (972) 649-6678 Fax: (972) 649-6689 www.fairviewmicrowave.com sales@fairviewmicrowave.com Fairview Microwave





Cable

Cable Type
Impedance
Inner Conductor Type
Inner Conductor Material and Plating
Dielectric Type
Number of Shields
Shield Layer 1
Shield Layer 2
Shield Layer 3
Jacket Material
Jacket Diameter

LL335i 50 Ohms Solid Copper, Silver PTFE 3 Silver Plated Copper Tape Aluminum Polyester Silver Plated Copper Wire FEP, Green 0.3 in [7.62 mm]

Repeated Minimum Bend Radius

1.5 in [38.1 mm]

Connectors

Description		Connecto	or 1		Connecto	or 2	
Туре		N Male	9		N Femal	е	
Specification					MIL-STD-3	348	
Impedance		50 Ohm	าร		50 Ohm	s	
Contact Material & Plating		Beryllium Copp	oer, Go	old	Beryllium Copp	er, Go	d
Contact Plating Spec.		ASTM-B4	88	/	ASTM-B488 50µ in	. mini	mum
Dielectric Type		PTFE			PEI		
Outer Cond Material & Plat	ing				Passivated Stain	ess St	eel
Outer Cond Plating Spec.					SAE-AMS-2	700	
Body Material & Plating		Passivated Stain	less S	teel	Passivated Stain	ess St	eel
Body Plating Spec.		SAE-AMS-2	2700		SAE-AMS-2	700	
Coupling Nut Material & Pla	ating	Passivated Stain	less S	teel			
Coupling Nut Plating Spec.		SAE-AMS-2	2700				

Environmental Specifications

Temperature Operating Range

-55 to +125 deg C

Compliance Certifications (see product page for current document)

Plotted and Other Data

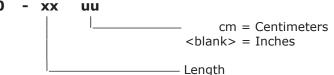
Notes:

Values at 25°C, sea level.

How to Order

Part Number Configuration:

FMCA1280 - xx



Example: FMCA1280-12 = 12 inches long cable FMCA1280-100 cm = 100 cm long cable

301 Leora Ln., Suite 100, Lewisville, TX 75056 | Tel: 1-800-715-4396 / (972) 649-6678 / Fax: (972) 649-6689






Low Loss Test RA N Male to N Female Cable LL335i Coax in 24 Inch with LF Solder from Fairview Microwave has same day shipment for domestic and International orders. Our RF, microwave and millimeter wave products maintain a 99% availability and are part of the broadest selection in the industry.

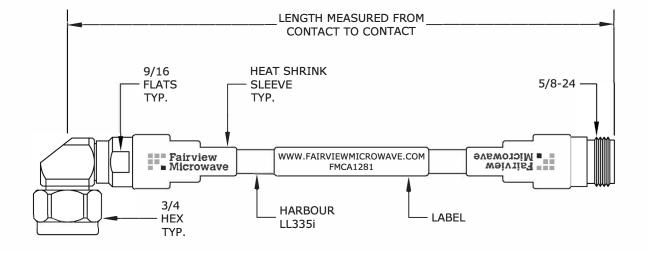
Click the following link to obtain additional part information: Low Loss Test RA N Male to N Female Cable LL335i Coax in 24 Inch with LF Solder FMCA1280-24

URL: https://www.fairviewmicrowave.com/low-loss-test-ra-n-male-n-female-cable-II335i-coax-fmca1280-24-p.aspx









N MALE RIGHT ANGLE N FEMALE

NOTE:

LABEL FOR CABLE LENGTHS 48" OR SHORTER TO BE CENTERED . LONGER THAN 48" WILL BE 6" AWAY FROM CONNECTOR .

FAIRVIEW MICROWAVE INC. ALLEN, TX 75013 WWW.FAIRVIEWMICROWAVE.COM	NOTES: 1. UNLESS OTHERWISE SPECIFIED ALL DIMENSIONS ARE NOMINAL. 2. ALL SPECIFICATIONS ARE SUBJECT TO CHANGE WITHOUT NOTICE AT ANY TIME. 3. DIMENSIONS ARE IN INCHES [mm].						
TITLE	DWG NO FMCA1280				CAGE CODE 3FKR5		
Coax in 24 Inch with LF Solder	CAD FILE 121616	SHEET	SCAL	e n/a	SIZE A	2233	

301 Leora Ln., Suite 100, Lewisville, TX 75056 | Tel: 1-800-715-4396 / (972) 649-6678 / Fax: (972) 649-6689