

FMCA1637-24 DATA SHEET

Slide-On BMA Plug Bulkhead to Slide-On BMA Jack 2 Hole Flange Cable LMR-100 Coax in 24 Inch

The BMA plug slide-on bulkhead to BMA jack slide-on 2 hole flange 24 inch cable using LMR-100 coax, part number FMCA1637-24, from Fairview Microwave is instock and ships same day. This Fairview BMA to BMA cable assembly has a plug to jack gender configuration with 50 ohm flexible LMR-100A-PVC coax. Fairview Microwave's flexible RF cable assemblies are ideal for applications where tight bends and continual flexure are required. The FMCA1637-24 BMA plug to BMA jack cable assembly operates to 5.8 GHz. Our RF cable assembly with BMA bulkhead and BMA 2 hole flange interface allows designers to create external connections on their product enclosures, and can be used in a variety of other rack mount and panel mount applications. The double shielding of this Fairview cable assembly provides excellent shielding effectiveness of better than 90 dB.

Custom versions of most RF cable assemblies can be built and shipped same day. Custom cable assembly lengths can be obtained by specifying the desired length on the web site at time of order or by contacting a sales representative. Other RF cable assembly value added services including connector orientation or clocking, heat shrink booting and labeling are also available. RF testing can also be performed to document the electrical performance of your cable assembly.

Electrical Specifications

Description	Min	Т	ур	Max	ι	Jnits		
Frequency Range	DC			5.8		GHz		
VSWR				1.4:1				
Return Loss				15.56		dB		
Velocity of Propagation		ć	66			%		
RF Shielding	90					dB		
Group Delay		1.54	[5.05]		ns/ft [ns/m]			
Capacitance		30.8 [101.0	5]	pF/f	t [pF/m]		
Inductance		0.077 [0.25]			uH/ft [uH/m]			
DC Resistance Inner Conductor			81 [265.75]			Ω/1000ft [Ω/Km]		
DC Resistance Outer Conductor		9.5 [31.17]		Ω/1000ft [Ω/Km]				
Jacket Spark				2,000	\	/rms		

Performance by Frequency

Description	F1	F2	F3	F4	F5	Units
Frequency	0.25	0.5	1	2.5	5.8	GHz
Insertion Loss (Typ.)	0.44	0.54	0.68	1	1.48	dB

Mechanical Specifications

Cable Assembly

Length* 24 in [609.6 mm] Diameter 0.75 in [19.05 mm]

Cable

Cable Type Impedance LMR-100A-PVC 50 Ohms



Configuration:

- Slide-On BMA Plug Bulkhead
- Slide-On BMA Jack 2 Hole Flange
- LMR-100A-PVC

Features:

- Max Frequency 5.8 GHz
- Shielding Effectivity > 90 dB
- 66% Phase Velocity
- Double Shielded
- PVC Jacket

Applications:

- General Purpose
- · Laboratory Use
- Rack and Panel
- BMA Cable RF Backplanes
- Phased Array Interconnects
- High Speed Switching Networks
- Blind Mate BMA Test

Fairview Microwave 301 Leora Ln., Suite 100 Lewisville, TX 75056 Tel: 1-800-715-4396 / (972) 649-6678 Fax: (972) 649-6689 www.fairviewmicrowave.com sales@fairviewmicrowave.com





Inner Conductor Type

Inner Conductor Material and Plating

Dielectric Type Number of Shields Shield Layer 1 Shield Layer 2 Jacket Material Solid

Copper Clad Steel

PE 2

> Aluminum Tape Tinned Copper Braid

PVC, Black

0.11 in [2.79 mm]

One Time Minimum Bend Radius Repeated Minimum Bend Radius

Bending Moment Flat Plate Crush Tensile Strength

Jacket Diameter

0.25 in [6.35 mm] 1 in [25.4 mm] 0.1 lbs-ft [0.14 N-m] 10 lbs/in [0.18 Kg/mm]

15 lbs [6.8 Kg]

Connectors

Description	Connector 1	Connector 2					
Туре	BMA Plug	BMA Jack					
Mount Method	Bulkhead	2 Hole Flange					
Impedance	50 Ohms	50 Ohms					
Connection Method	Slide-On	Slide-On					
Contact Material & Plating	Beryllium Copper, G	old Beryllium Copper, Gold					
Contact Plating Spec.	51.18µ in. minimu	m					
Dielectric Type	PTFE	PTFE					
Outer Cond Material & Plati	ng Passivated Stainless S	Steel Beryllium Copper, Gold					
Body Material & Plating	Passivated Stainless S	Steel Brass, Tri-Metal					
Hex Size	8 mm						

Mechanical Specification Notes:

Environmental Specifications

Temperature

Operating Range

-40 to +85 deg C

Compliance Certifications (see product page for current document)

Plotted and Other Data

Notes:

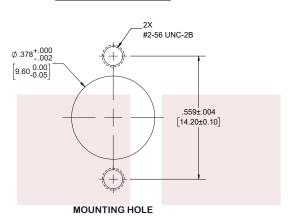
^{*}All cable assemblies have a length tolerance of 1.5% or $\pm 3/8$ ", whichever is greater.

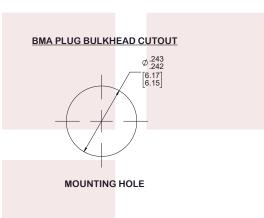




Typical Performance Data

2 HOLE FLANGE CUTOUT







How to Order

Part Number Configuration:

FMCA1637 - xx uu | cm = Centimeters | chlank = Inches | Length

Example: FMCA1637-12 = 12 inches long cable

FMCA1637-100cm = 100 cm long cable





Slide-On BMA Plug Bulkhead to Slide-On BMA Jack 2 Hole Flange Cable LMR-100 Coax in 24 Inch from Fairview Microwave has same day shipment for domestic and International orders. Our RF, microwave and fiber optic products maintain a 99% availability and are part of the broadest selection in the industry.

Click the following link to obtain additional part information: Slide-On BMA Plug Bulkhead to Slide-On BMA Jack 2 Hole Flange Cable LMR-100 Coax in 24 Inch FMCA1637-24

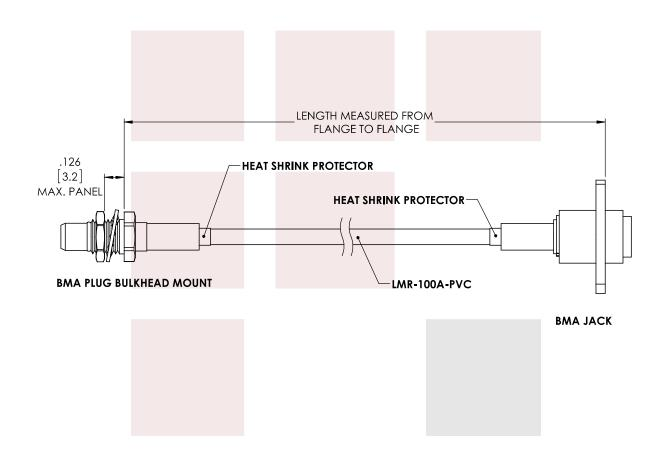
The information contained in this document is accurate to the best of our knowledge and representative of the part

URL: https://www.fairviewmicrowave.com/bma-plug-bma-jack-cable-lmr100-coax-fmca1637-24-p.aspx

described	herein. It i	may be	necessar	y to ma	ke modifica	tions to the	part a	nd/or tl	ne docume	ntation of t	the part	, in order
to impleme	ent improve	ements.	Fairview	/ Microw	ave reserve	s the right	to mak	e such d	changes as	required.	Unless	otherwise
stated, all	specification	ns are i	nominal.	Fairvie	w Microwav	e does not	make	any rep	resentatio	n or warrar	nty rega	rding the
suitability	of the part	describe	ed hereir	for an	y particular	purpose, a	nd Fair	view Mi	crowave d	es not ass	ume an	y liability
arising out	of the use	of any p	oart or do	ocument	tation.							







STANDARD TOLERANCES
.X ±0.2
.XX ±0.01
.XXX ±0.005

*STANDARD TOLERANCES APPLY ONLY TO DIMENSIONS IN INCHES

FAIRVIEW MICROWAVE INC. ALLEN, TX 75013 WWW.FAIRVIEWMICROWAVE.COM	NOTES: 1. UNLESS OTHERWISE SPECIFIED ALL DIMENSIONS ARE NOMINAL, 2. ALL SPECIFICATIONS ARE SUBJECT TO CHANGE WITHOUT NOTICE AT ANY TIME, 3. DIMENSIONS ARE IN INCHES [mm],						
Slide-On BMA Plug Bulkhead to Slide-On BMA Jack 2 Hole Flange Cable LMR-100 Coax in 24 Inch	DWG NO FMCA16		CAGE CODE 3FKR5				
Tible Hange Cable Link-100 Coax III 24 Inch	CAD FILE 12/26/17	SHEET	SCAL	LE N/A SIZE	A CN2245		