

FMCA1835-48 DATA SHEET

Plenum Low PIM RA 4.1/9.5 Mini DIN Male to 4.3-10 Female Cable SPP-250-LLPL Coax in 48 Inch with LF Solder

The RA 4.1/9.5 Mini DIN male to 4.3-10 female 48 inch cable using SPP-250-LLPL coax, part number FMCA1835-48, from Fairview Microwave is in-stock and ships same day. This Fairview 4.1/9.5 Mini DIN to 4.3-10 cable assembly has a male to female gender configuration with 50 ohm corrugated SPP-250-LLPL coax. Fairview Microwave's corrugated RF cable assemblies are ideal for applications where durability and high power are needed. Our low PIM design offers excellent passive intermodulation performance with PIM levels better than -160 dBc. The FMCA1835-48 4.1/9.5 Mini DIN male to 4.3-10 female cable assembly operates to 5.8 GHz. The right angle 4.1/9.5 Mini DIN interface on the SPP-250-LLPL cable allows for easier connections in tight spaces.

Custom versions of most RF cable assemblies can be built and shipped same day. Custom cable assembly lengths can be obtained by specifying the desired length on the web site at time of order or by contacting a sales representative. Other RF cable assembly value added services including connector orientation or clocking, heat shrink booting and labeling are also available. RF testing can also be performed to document the electrical performance of your cable assembly.

Electrical Specifications

Description	Min	Т	ур	Max	Un	its
Frequency Range	DC			5.8	Gŀ	Ηz
VSWR				1.4:1		
Velocity of Propagation		7	76		%)
RF Shielding	100				dE	3
Passive Intermodulation				-160	dB	c

Capacitance		27 [88.58]	pF/ft [pF/m]
Inductance		0.067 [0.22]	uH/ft [uH/m]
DC Resistance Inner Cor	nductor	3 [9.84]	Ω/1000ft [Ω/Km]

Performance by Frequency

Description	F1	F2	F3	F4	F5	Units
Frequency	0.25	0.5	1	2.5	5.8	GHz
Insertion Loss (Max.)	0.12	0.22	0.31	0.5	0.78	dB

Electrical Specification Notes:

The insertion loss data above is based on the performance specifications of the coax cable used in this assembly. The insertion loss includes an estimated insertion loss of 0.04*SQRT(FGHz) dB maximum per connector.

Mechanical Specifications

Cable Assembly

Length* 48 in [121.92 cm]

Cable

Cable Type Impedance Inner Conductor Type SPP-250-LLPL 50 Ohms Solid



Configuration:

- 4.1/9.5 Mini DIN Male Right Angle
- 4.3-10 Female
- SPP-250-LLPL

Features:

- Max Frequency 5.8 GHz
- Low PIM: -160 dBc Max
- Shielding Effectivity > 100 dB
- 76% Phase Velocity
- FEP Jacket
- IP67 (Mated)
- Low Loss with Excellent VSWR
- PIM Test Results Marked on Each Cable
- UL910 Plenum Rated Cable
- Extremely Flexible and Lightweight

Applications:

- General Purpose
- Laboratory Use
- Low PIM Applications
- DAS
- Mobile Networks
- In-Building Wireless
- Small Cells
- PIM Testing

Cable Diagram:

Fairview Microwave 301 Leora Ln., Suite 100 Lewisville, TX 75056 Tel: 1-800-715-4396 / (972) 649-6678 Fax: (972) 649-6689

www.fairviewmicrowave.com sales@fairviewmicrowave.com





Inner Conductor Material and Plating

Dielectric Type Number of Shields

Outer Conductor Material and Plating

Jacket Material

Jacket Diameter

Copper FEP, Blue

Copper

PTFE

1

0.28 in [7.11 mm]

One Time Minimum Bend Radius

Bending Moment

1.25 in [31.75 mm] 0.8 lbs-ft [1.08 N-m]

Connectors

Description	Connector 1	Connector 2
Туре	4.1/9.5 Mini DIN N	Male 4.3-10 Female
Impedance	50 Ohms	50 Ohms
Contact Material & Plating	Brass, Silver	Phosphor Bronze, Silver
Dielectric Type	PTFE	PTFE
Outer Cond Material & Plati	ng	Phosphor Bronze, Tri-Metal
Body Material & Plating	Brass, Tri-Metal	Brass, Tri-Metal
Coupling Nut Material & Pla	ting Brass, Tri-Metal	

Environmental Specifications

Temperature

Operating Range

-55 to +165 deg C

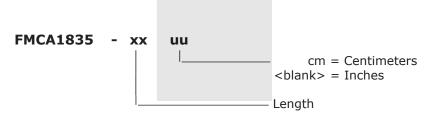
Compliance Certifications (see product page for current document)

Plotted and Other Data

Notes:

How to Order

Part Number Configuration:



Example: FMCA1835-12 = 12 inches long cable

FMCA1835-100cm = 100 cm long cable

301 Leora Ln., Suite 100, Lewisville, TX 75056 | Tel: 1-800-715-4396 / (972) 649-6678 / Fax: (972) 649-6689

Copyright © 2020 REV 1.0 Page 2 of 4






Plenum Low PIM RA 4.1/9.5 Mini DIN Male to 4.3-10 Female Cable SPP-250-LLPL Coax in 48 Inch with LF Solder from Fairview Microwave has same day shipment for domestic and International orders. Our RF, microwave and millimeter wave products maintain a 99% availability and are part of the broadest selection in the industry.

Click the following link to obtain additional part information: Plenum Low PIM RA 4.1/9.5 Mini DIN Male to 4.3-10 Female Cable SPP-250-LLPL Coax in 48 Inch with LF Solder FMCA1835-48

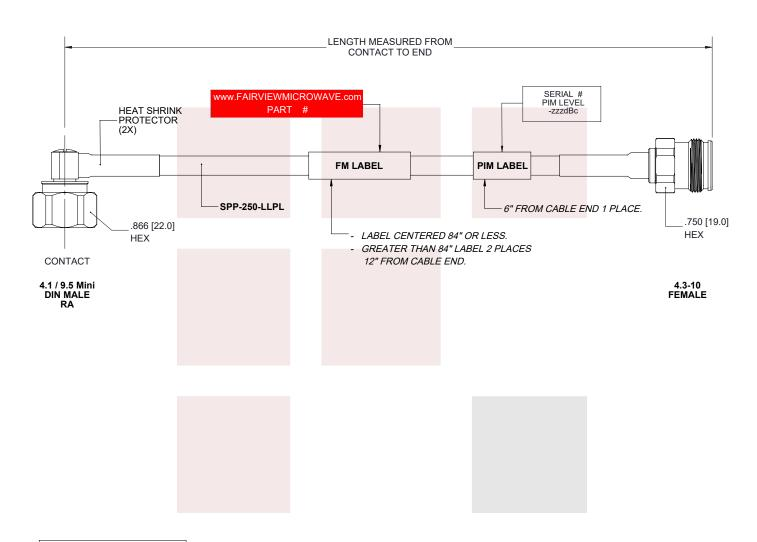
URL: https://www.fairviewmicrowave.com/plenum-low-pim-ra-4.1-9.5-mini-din-male-to-4.3-10-female-cable-spp-250-llpl-coax-in-48-inch-with-lf-solder-fmca1835-48-p.aspx



301 Leora Ln., Suite 100, Lewisville, TX 75056 | Tel: 1-800-715-4396 / (972) 649-6678 / Fax: (972) 649-6689







STANDARD TOLERANCES

.X ±0.2 .XX ±0.01 .XXX ±0.005

*STANDARD TOLERANCES APPLY ONLY TO DIMENSIONS IN INCHES

Fairview Microwave	NOTES: 1. UNLESS OTHERWISE SPECIFIED ALL DIMENSIONS ARE NOMINAL. 2. ALL SPECIFICATIONS ARE SUBJECT TO CHANGE WITHOUT NOTICE AT ANY TIME. 3. DIMENSIONS ARE IN INCHES [mm].						
Plenum Low PIM RA 4.1/9.5 Mini DIN Male to 4.3-10 Female Cable SPP-250-LLPL Coax in 48 Inch with LF Solder	DWG NO FMCA1835				CAGE CODE 3FKR5		
	CAD FILE 02/06/19	SHEET 1 OF 1	SCAL	E N/A	SIZE A	7361	