

# FMCA2066 DATA SHEET

# Fire Rated Low PIM 4.3-10 Male to N Female Cable SPF-375 Coax Using Times Microwave Parts

The 4.3-10 male to type N female cable using SPF-375 coax, part number FMCA2066, from Fairview Microwave is in-stock and ships same day. This Fairview 4.3-10 to type N cable assembly has a male to female gender configuration with 50 ohm corrugated SPF-375 coax. Fairview Microwave's corrugated RF cable assemblies are ideal for applications where durability and high power are needed. Our low PIM design offers excellent passive intermodulation performance with PIM levels better than -158 dBc. The FMCA2066 4.3-10 male to type N female cable assembly operates to 6 GHz. Times Microwave cable is used in each assembly and TMS components are used to form connections with the super flexible low PIM cable. These cable assemblies are expertly built to satisfy your specific need with high quality Times Microwave Systems manufactured parts.

Custom versions of most RF cable assemblies can be built and shipped same day. Custom cable assembly lengths can be obtained by specifying the desired length on the web site at time of order or by contacting a sales representative. Other RF cable assembly value added services including connector orientation or clocking, heat shrink booting and labeling are also available. RF testing can also be performed to document the electrical performance of your cable assembly.

### **Electrical Specifications**

Description	Min	Т	ур	Max	ι	Jnits
Frequency Range	DC			6		GHz
VSWR				1.4:1		
Velocity of Propagation		8	33			%
Passive Intermodulation				-158		dBc
Capacitance		24 [7	78.74]		pF/f	t [pF/m]

Performance by I	Freq <mark>ue</mark>	ncy				
Description	F1	F2	F3	F4	F5	Units
Frequency	0.5	1	2	3		GHz
Insertion Loss (Max.)	0.03	0.04	0.06	0.07		dB/ft
	0.1	0.13	0.2	0.23		dB/m

Electrical Specification Notes:

PIM test results vary between cables

Insertion Loss does not include the loss of the connectors. Insertion Loss is estimated as 0.1\*SQRT(FGHz) dB for the male connector and 0.1 dB for the female connector.

### **Mechanical Specifications**

### **Cable Assembly**

Length\* Weight 0 in [0 mm] 0.31 lbs [140.61 g]

**Cable** Cable Type

SPF-375



# **Configuration:**

- 4.3-10 Male
- TC-375-4310M-LP
- N Female
- TC-SPP375-NF-LP
- SPF-375

### **Features:**

- Max Frequency 6 GHz
- Low PIM: -158 dBc Max
- 83% Phase Velocity
- FRPE Jacket
- 100% Tested with PIM Test Results Marked on Cable
- Lightweight and Extremely Flexible
- Low Loss with Excellent VSWR
- IP67 (when mated)
- Using Times Microwave Components

### **Applications:**

- General Purpose
- Laboratory Use
- Low PIM Applications
- Distributed Antenna Systems (DAS)
- Multi-Carrier Communication
  Systems
- PÍM Testing

# **Cable Diagram:**

Fairview Microwave 301 Leora Ln., Suite 100 Lewisville, TX 75056 Tel: 1-800-715-4396 / (972) 649-6678 Fax: (972) 649-6689 www.fairviewmicrowave.com sales@fairviewmicrowave.com Fairview Microwave

### an INFINIT<sup>®</sup> brand



Impedance Inner Conductor Type Inner Conductor Material and Plating Dielectric Type Number of Shields Shield Layer 1 Outer Conductor Material and Plating Jacket Material Jacket Diameter

50 Ohms Solid Copper Clad Aluminum Foam PE 1 Helically Corrugated Copper Tube Copper FRPE, Black 0.435 in [11.05 mm]

One Time Minimum Bend Radius

1.75 in [44.45 mm]

#### Connectors

Description	Connector 1	Connector 2
Туре	4.3-10 Male	N Female
Impedance	50 Ohms	50 Ohms
Contact Material & Plating	Brass, Silver	Brass, Silver
Contact Plating Spec.	200 µin	196 µin
Dielectric Type	PTFE	PTFE
Outer Cond Material & Plating		Brass, Tri-Metal
Outer Cond Plating Spec.		118 µin
Body Material & Plating	Brass, Tri-Metal	
Body Plating Spec.	80 µin	
Coupling Nut Material & Plating Brass, Nickel		Brass, Tri-Metal
Coupling Nut Plating Spec.	200 µin	118 µin

### **Environmental Specifications**

Temperature **Operating Range** 

-40 to +85 deg C

Environmental Specification Notes: CMR (Riser) Fire Rated

**Compliance Certifications** (see product page for current document)

### Plotted and Other Data

Notes:

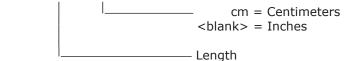
• Values at 25°C, sea level.

#### How to Order

Part Number Configuration:

FMCA2066 - xx





uu

Example: FMCA2066-12 = 12 inches long cable FMCA2066-100cm = 100 cm long cable

301 Leora Ln., Suite 100, Lewisville, TX 75056 | Tel: 1-800-715-4396 / (972) 649-6678 / Fax: (972) 649-6689






Fire Rated Low PIM 4.3-10 Male to N Female Cable SPF-375 Coax Using Times Microwave Parts from Fairview Microwave has same day shipment for domestic and International orders. Our RF, microwave and millimeter wave products maintain a 99% availability and are part of the broadest selection in the industry.

Click the following link to obtain additional part information: Fire Rated Low PIM 4.3-10 Male to N Female Cable SPF-375 Coax Using Times Microwave Parts FMCA2066

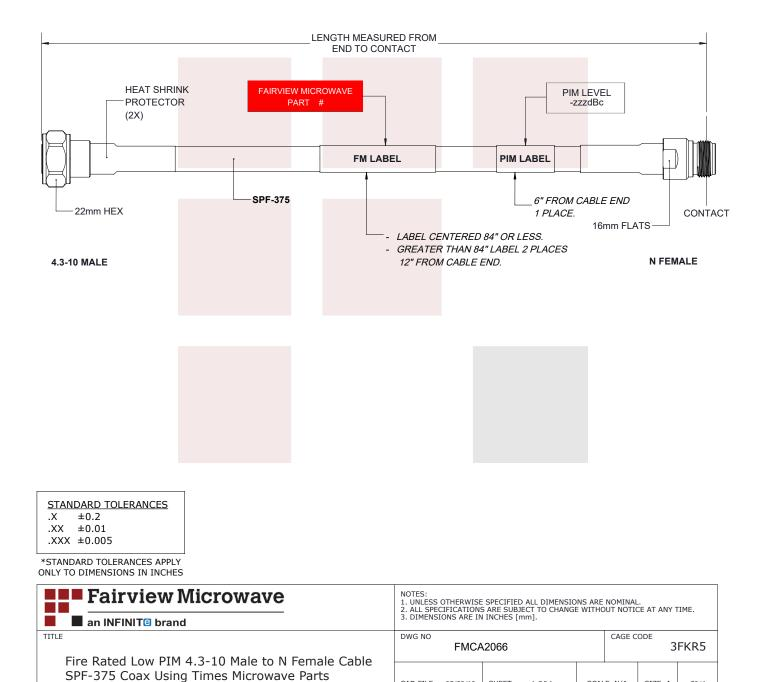
URL: https://www.fairviewmicrowave.com/low-pim-4.3-10-male-n-female-cable-spf375-coax-fmca2066-p.aspx



301 Leora Ln., Suite 100, Lewisville, TX 75056 | Tel: 1-800-715-4396 / (972) 649-6678 / Fax: (972) 649-6689







301 Leora Ln., Suite 100, Lewisville, TX 75056 | Tel: 1-800-715-4396 / (972) 649-6678 / Fax: (972) 649-6689

CAD FILE 07/22/19

SHEET

1 OF 1

SCALE N/A

SIZE A

7361