

# **Broadband BNC Male to BNC Female Cable FM-SF200LL Coax in 24 Inch**

The BNC male to BNC female 24 inch cable using FM-SF200LL coax, part number FMTC502-24, from Fairview Microwave is in-stock and ships same day. This Fairview BNC to BNC cable assembly has a male to female gender configuration with 50 ohm flexible FM-SF200LL coax. Fairview Microwave's flexible RF cable assemblies are ideal for applications where tight bends and continual flexure are required. The FMTC502-24 BNC male to BNC female cable assembly operates to 3 GHz. The double shielding of this Fairview cable assembly provides excellent shielding effectiveness of better than 90 dB. Fairview Microwave's test cables are constructed using our FM-SF200LL coax which is optimized for use up to 3 GHz with BNC connectors. This flexible coaxial cable has excellent electrical properties including low insertion loss and >90 dB of shielding effectivity. The highly flexible cable also reduces the strain applied to your test components, making it easier to route the cables in your test setup or equipment rack. These 3 GHz test cables are available with Male and Female BNC connectors and are available standard lengths from stock for same day shipment.

Custom versions of most RF cable assemblies can be built and shipped same day. Custom cable assembly lengths can be obtained by specifying the desired length on the web site at time of order or by contacting a sales representative. Other RF cable assembly value added services including connector orientation or clocking, heat shrink booting and labeling are also available. RF testing can also be performed to document the electrical performance of your cable assembly.

### **Electrical Specifications**

Description	Min	Тур	Max	Units	
Frequency Range	DC		3	GHz	
VSWR			1.35:1		
Insertion Loss			1.32		
Velocity of Propagation		76		%	
RF Shielding	90			dB	
Group Delay		1.34 [4.4]		ns/ft [ns/r	n]
Capacitance		26.7 [87.6]		pF/ft [pF/r	n]
Dielectric Withstanding Voltage (AC)			500	Vrms	
Input Power (Peak)		3	KWatts		

#### **Performance by Frequency**

Description	F1	F2	F3	F4	F5	Units
Frequency	0.1	0.25	0.5	1	3	GHz
Insertion Loss (Max.	) 0.24	0.38	0.54	0.76	1.32	dB
Power Handling (Max	.) 450	300	200	150	80	W

Electrical Specification Notes: Values at 25°C, sea level.





## **Configuration:**

- BNC Male
- BNC Female
- FM-SF200LL

### **Features:**

- Max Frequency 3 GHz
- Shielding Effectivity > 90 dB
- 76% Phase Velocity
- Double Shielded
- PVC Jacket
- Durable BNC Male and BNC Female options
- VSWR of 1.35:1 to 3 GHz
- 76% velocity of propagation (VoP)
- 100% VSWR tested and Hi-Pot tested to 500 volts
- Very flexible and durable
- Enhanced strain relief, heavy duty booting
- In-stock and same day shipment
- Broadband performance

## **Applications:**

- General Purpose
- Laboratory Use
- Production testing
- RF development testing
- General lab testing
- Test rack applications

Fairview Microwave 301 Leora Ln., Suite 100 Lewisville, TX 75056 Tel: 1-800-715-4396 / (972) 649-6678 Fax: (972) 649-6689 www.fairviewmicrowave.com sales@fairviewmicrowave.com



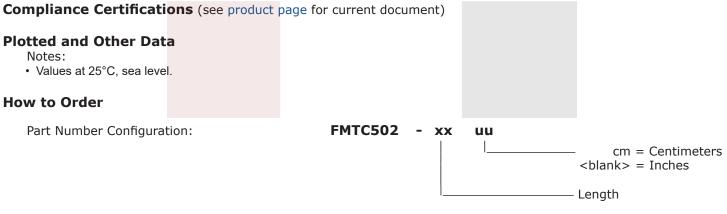


#### **Mechanical Specifications**

<b>Cable Assembly</b> Length* Weight			n [609.6 mm] 38 lbs [62.6 g]	
<b>Cable</b> Cable Type Impedance Inner Conductor Type Inner Conductor Materi Dielectric Type Number of Shields	al and Plating	50 ( Soli	per, Bare	
Shield Layer 1 Shield Layer 2 Jacket Material Jacket Diameter	d De dius	Tinr PVC 0.13	85 in [4.7 mm]	
One Time Minimum Be	nd Radius	0.5	in [12.7 mm]	

#### Connectors

Description	Connector 1	Connector 2
Туре	BNC Male	BNC Female
Impedance	50 Ohms	50 Ohms
Contact Material & Plating	Brass, Gold	Beryllium Copper, Gold
Dielectric Type	PTFE	PTFE
Body Material & Plating	Brass, Nickel	Brass, Nickel
Coupling Nut Material & Pla	ting Brass, Nickel	Brass, Nickel



Example: FMTC502-12 = 12 inches long cable FMTC502-100cm = 100 cm long cable

301 Leora Ln., Suite 100, Lewisville, TX 75056 | Tel: 1-800-715-4396 / (972) 649-6678 / Fax: (972) 649-6689






Broadband BNC Male to BNC Female Cable FM-SF200LL Coax in 24 Inch from Fairview Microwave has same day shipment for domestic and International orders. Our RF, microwave and millimeter wave products maintain a 99% availability and are part of the broadest selection in the industry.

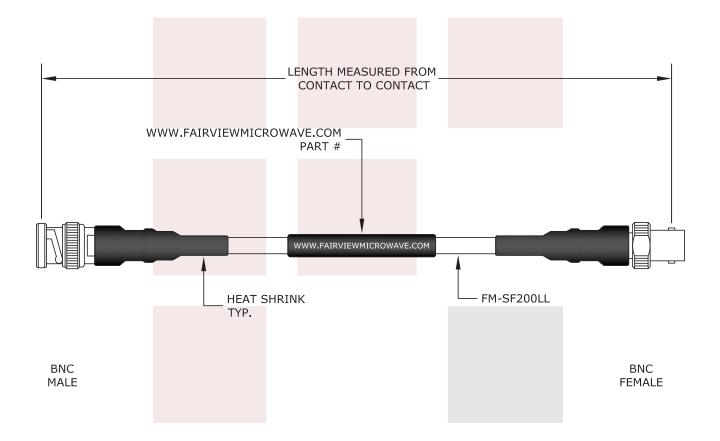
Click the following link to obtain additional part information: Broadband BNC Male to BNC Female Cable FM-SF200LL Coax in 24 Inch FMTC502-24

URL: https://www.fairviewmicrowave.com/broadband-bnc-male-bnc-female-cable-fm-sf200ll-coax-fmtc502-24-p.aspx









FAIRVIEW MICROWAVE INC.	NOTES: 1. UNLESS OTHERWISE SPECIFIED ALL DIMENSIONS ARE NOMINAL. 2. ALL SPECIFICATIONS ARE SUBJECT TO CHANGE WITHOUT NOTICE AT ANY TIME. 3. DIMENSIONS ARE IN INCHES [mm].					
Broadband BNC Male to BNC Female Cable FM-	DWG NO FMTC502			CAGE CODE 3FKR5		
SF200LL Coax in 24 Inch	CAD FILE 022516	SHEET	SCAL	E N/A	SIZE A	2233

301 Leora Ln., Suite 100, Lewisville, TX 75056 | Tel: 1-800-715-4396 / (972) 649-6678 / Fax: (972) 649-6689