



# WR-90 Waveguide Bulkhead Adapter Using CPR-90G Flange and Operating from 8.2 GHz to 12.4 GHz

The Fairview Microwave FMWAD5015 is a WR-90 rectangular waveguide bulkhead adapters operating within the X Band frequency range of 8.2 GHz to 12.4 GHz. The WR-90 bulkhead adapters are used for waveguide interface in panel mount equipment or pressurized test chamber. A hole is made in the panel wall or bulkhead and the adapter is mounted to the panel with screws and a backing ring that is complete with Neoprene gasket (both included). Once securely mounted, waveguides with a CPR-90G Grooved flange can be attached to the adapter on both sides of the bulkhead feedthough to allow a signal path through the panel. This Fairview Microwave series of rectangular waveguide bulkhead feedthrough adapters are offered to cover frequency range of 5.85 GHz to 50 GHz in 9 waveguide bands and are ready to ship same day.

### **Electrical Specifications**

Description	Min	Тур	Max	Units
Frequency Range	8.2		12.4	GHz
VSWR		1.03:1		

# **Mechanical Specifications**

**Size** 

Length 4.25 in [107.95 mm]
Width/Dia. 4 in [101.6 mm]
Weight 1.351 lbs [612.8 g]

OG WR-9	00 CPR-90	OG
;	None	<u>,                                      </u>
Bras:	s Brass	;
		None

**Compliance Certifications** (see product page for current document)

#### Plotted and Other Data

Notes:



# **Features:**

- Bulkhead adapter for WR-90
- Grooved CPR-90G Flange
- X Band 8.2 to 12.4 GHz
- Mounted to panel with backing ring
- Neoprene Gasket
- · Precision manufactured
- Painted Brass Construction
- · Stainless steel screws included

# **Applications:**

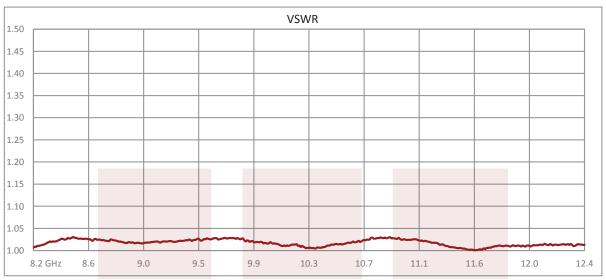
- Test Instrumentation
- Sub-Assemblies
- Military and Space
- R&D labs
- Communications Systems

Fairview Microwave 1130 Junction Dr. #100 Allen, TX 75013 Tel: 1-800-715-4396 / (972) 649-6678

Fax: (972) 649-6689 www.fairviewmicrowave.com sales@fairviewmicrowave.com



#### **Typical Performance Data**



WR-90 Waveguide Bulkhead Adapter Using CPR-90G Flange and Operating from 8.2 GHz to 12.4 GHz from Fairview Microwave is in-stock and available to ship same-day. All of our RF/microwave products are available off-the-shelf from our ISO 9001:2008 certified facilities in Allen, Texas. Fairview Microwave is RF on-demand.

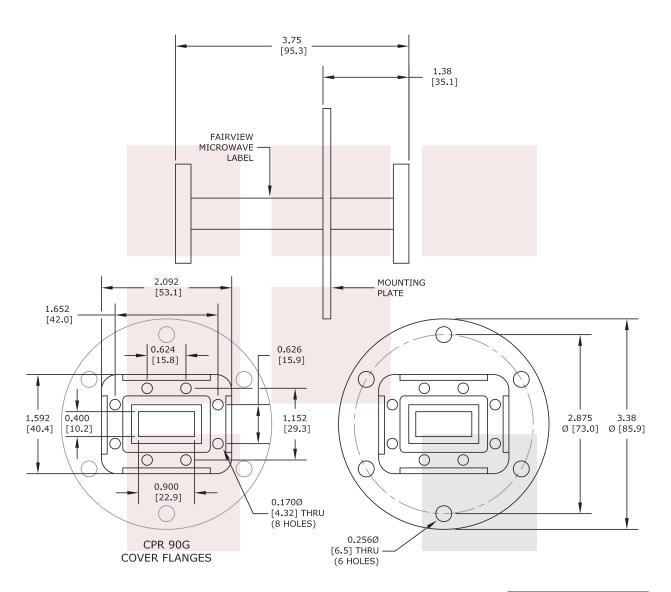
For additional information on this product, please click the following link: WR-90 Waveguide Bulkhead Adapter Using CPR-90G Flange and Operating from 8.2 GHz to 12.4 GHz FMWAD5015

URL: https://www.fairviewmicrowave.com/wr-90-waveguide-bulkhead-adapter-cpr-90g-12.4-ghz-fmwad5015-p.aspx

The information contained in this document is accurate to the best of our knowledge and representative of the part described herein. It may be necessary to make modifications to the part and/or the documentation of the part, in order to implement improvements. Fairview Microwave reserves the right to make such changes as required. Unless otherwise stated, all specifications are nominal. Fairview Microwave does not make any representation or warranty regarding the suitability of the part described herein for any particular purpose, and Fairview Microwave does not assume any liability arising out of the use of any part or documentation.







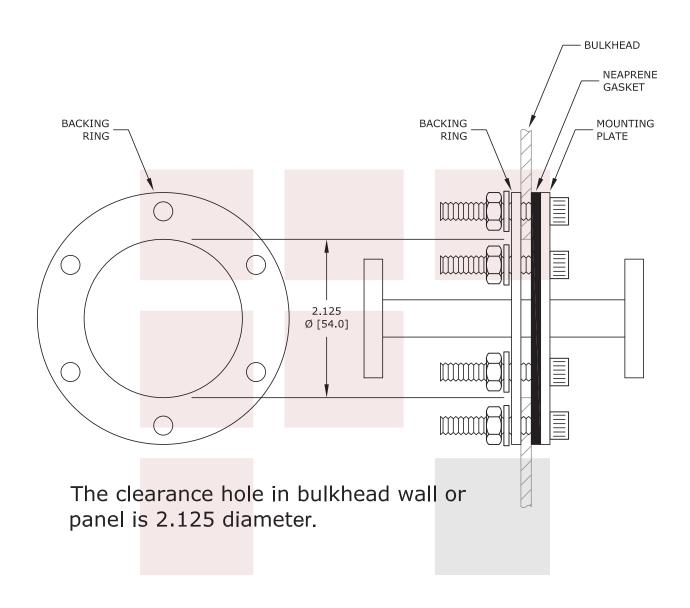
STANDARD TOLERANCES
.X ±0.2
.XX ±0.1
.XXX ±0.05

\*STANDARD TOLERANCES APPLY ONLY TO DIMENSIONS IN INCHES

FAIRVIEW MICROWAVE INC.  ALLEN, TX 75013 WWW.FAIRVIEWMICROWAVE.COM	NOTES: 1. UNLESS OTHERWISE SPECIFIED ALL DIMENSIONS ARE NOMINAL. 2. ALL SPECIFICATIONS ARE SUBJECT TO CHANGE WITHOUT NOTICE AT ANY TIME. 3. DIMENSIONS ARE IN INCHES [mm].					
WR-90 Waveguide Bulkhead Adapter Using CPR-90G Flange and Operating from 8.2 GHz to 12.4 GHz	DWG NO FMWAD5015			CAGE CODE 3FKR5		
	CAD FILE 011317	SHEET	SCALE 1	N/A	SIZE A	2233







STANDARD TOLERANCES

X ±0.2 XX ±0.1

.XXX ±0.05

\*STANDARD TOLERANCES APPLY ONLY TO DIMENSIONS IN INCHES

FAIRVIEW MICROWAVE INC. ALLEN, TX 75013 WWW.FAIRVIEWMICROWAVE.COM	NOTES: 1. UNLESS OTHERWISE SPECIFIED ALL DIMENSIONS ARE NOMINAL. 2. ALL SPECIFICATIONS ARE SUBJECT TO CHANGE WITHOUT NOTICE AT ANY TIME. 3. DIMENSIONS ARE IN INCHES [mm].					
WR-90 Waveguide Bulkhead Adapter Using CPR-90G Flange and Operating from 8.2 GHz to 12.4 GHz	DWG NO FMWAD5015			CAGE CODE 3FKR5		
	CAD FILE 011317	SHEET	SCALE	≣ N/A	SIZE A	2233