

20 dB WR-34 Waveguide Crossguide Coupler With UG-1530/U Square Cover Flange And None Coupled Port, 22 GHz to 33 GHz

The FMWCP1035 is a WR-34 crossguide waveguide coupler that operates in the frequency range of 22 to 33 GHz. This Waveguide component has a typical VSWR of 1.05:1. These designs are made of painted copper alloy and incorporate a cross wall configuration that result in a mid-band nominal coupling value of 20, 30, 40 or 50 dB. Common applications for this component would be where power measurements are required within a system for measuring/sampling power or frequency monitoring with minimal signal loss to the main transmission line. This WR-34 waveguide coupler uses standard UG-1530/U square cover flanges. Fairview offers a complete family of waveguide Crossguide and Top wall couplers that are in-stock and ship same day.



Features:

- Crossguide Waveguide Coupler
- 20 dB Nominal Coupling Level
- 22 GHz to 33 GHz Frequency Range
- Body and Flanges made of Copper Alloy
- Low VSWR

Electrical Specifications*

Description	Min	Typ	Max	Units
Frequency Range	22		33	GHz
Directivity		20		dB
Insertion Loss		0.1		dB
Main Line VSWR		1.05:1		
Nominal Coupling Level		20		dB

* Values at 25°C, sea level

Applications:

- Test Benches
- Radar
- Satellite
- Microwave Radio
- Attenuation Measurements
- Power Measurements
- Source Leveling

Mechanical Specifications

Size

Length 2.5 in [63.5 mm]
 Width/Dia. 2.5 in [63.5 mm]
 Weight 0.25 lbs [113.4 g]

Configuration

Design None Crossguide
 Size WR-34
 Waveguide Material and Plating Copper Alloy, Silver

Input Flange

Flange Type Square Cover
 Flange Designation UG-1530/U
 Material Copper Alloy
 Plating Silver

Output Flange

Flange Type Square Cover
 Flange Designation UG-1530/U
 Material Copper Alloy
 Plating Silver

Coupled Flange(s)

Flange Type Square Cover
 Flange Designation UG-1530/U
 Material Copper Alloy
 Plating Silver

Fairview Microwave
 1130 Junction Dr. #100
 Allen, TX 75013
 Tel: 1-800-715-4396 / (972) 649-6678
 Fax: (972) 649-6689
www.fairviewmicrowave.com
sales@fairviewmicrowave.com

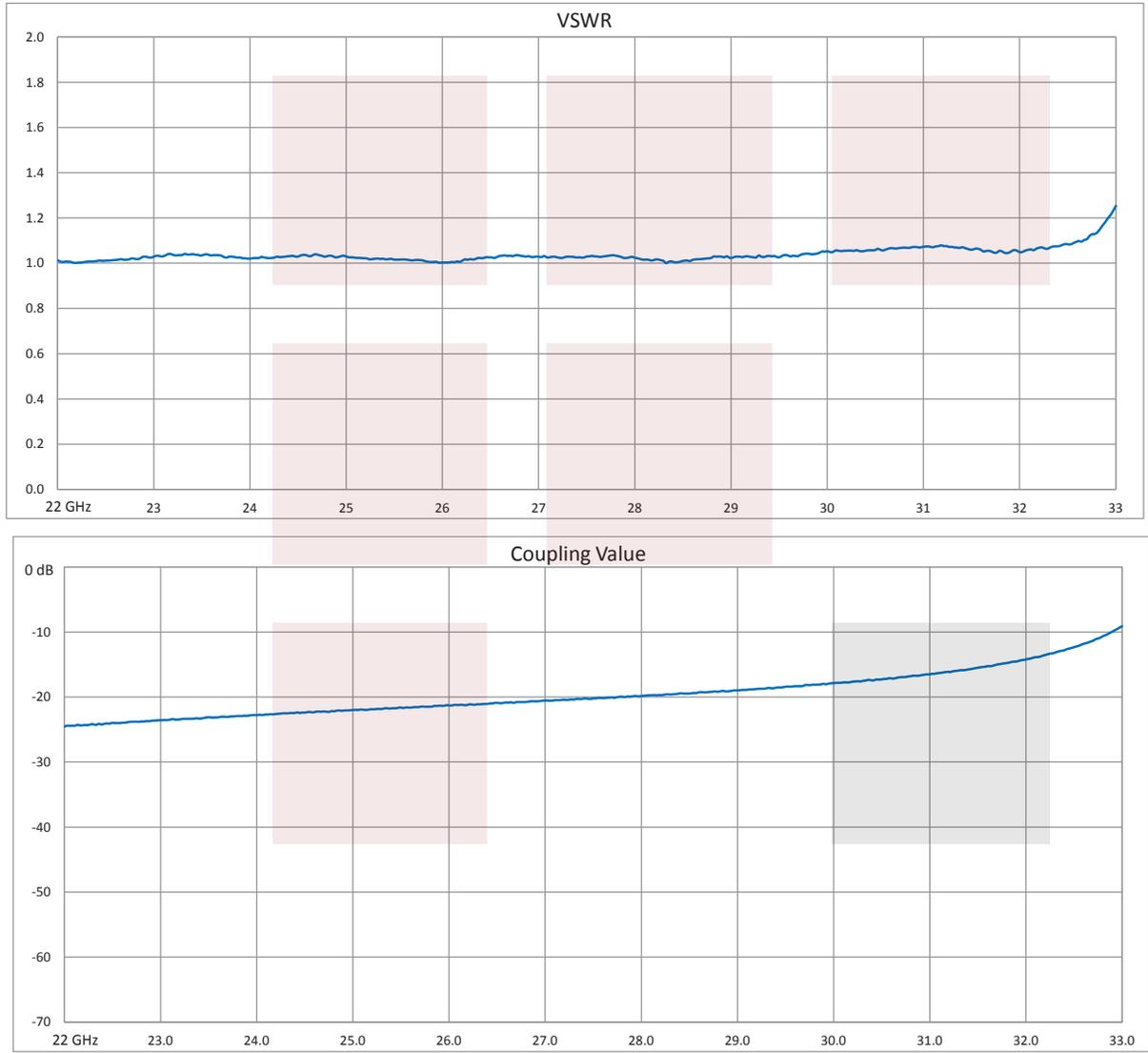
Compliance Certifications (visit www.FairviewMicrowave.com for current document)

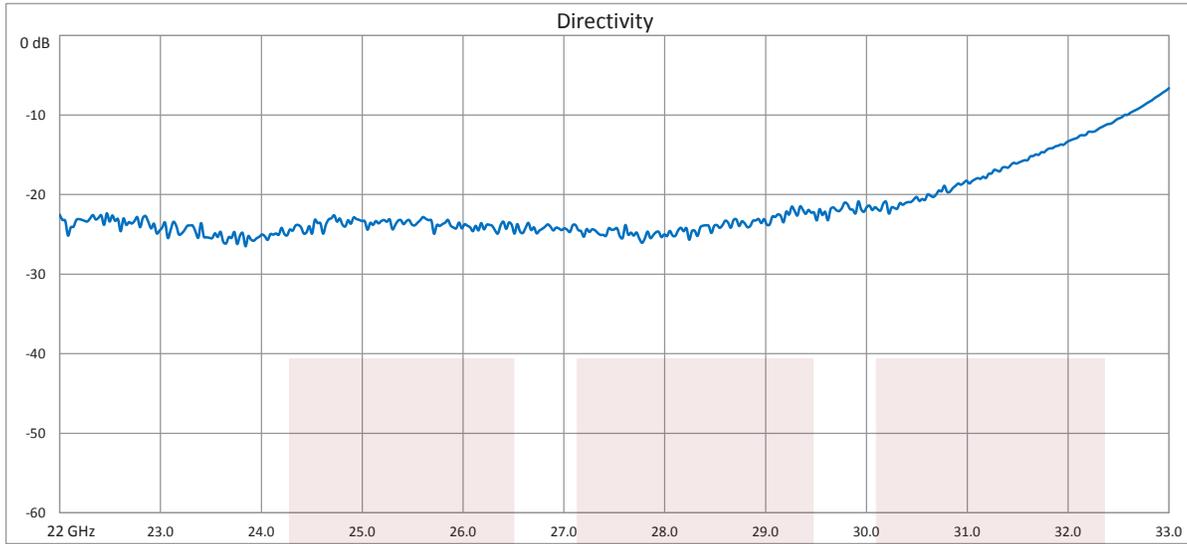
RoHS Compliant Yes
 REACH Compliant 12/17/2015

Plotted and Other Data

Notes:
 • Values at 25 °C, sea level

Typical Performance Data



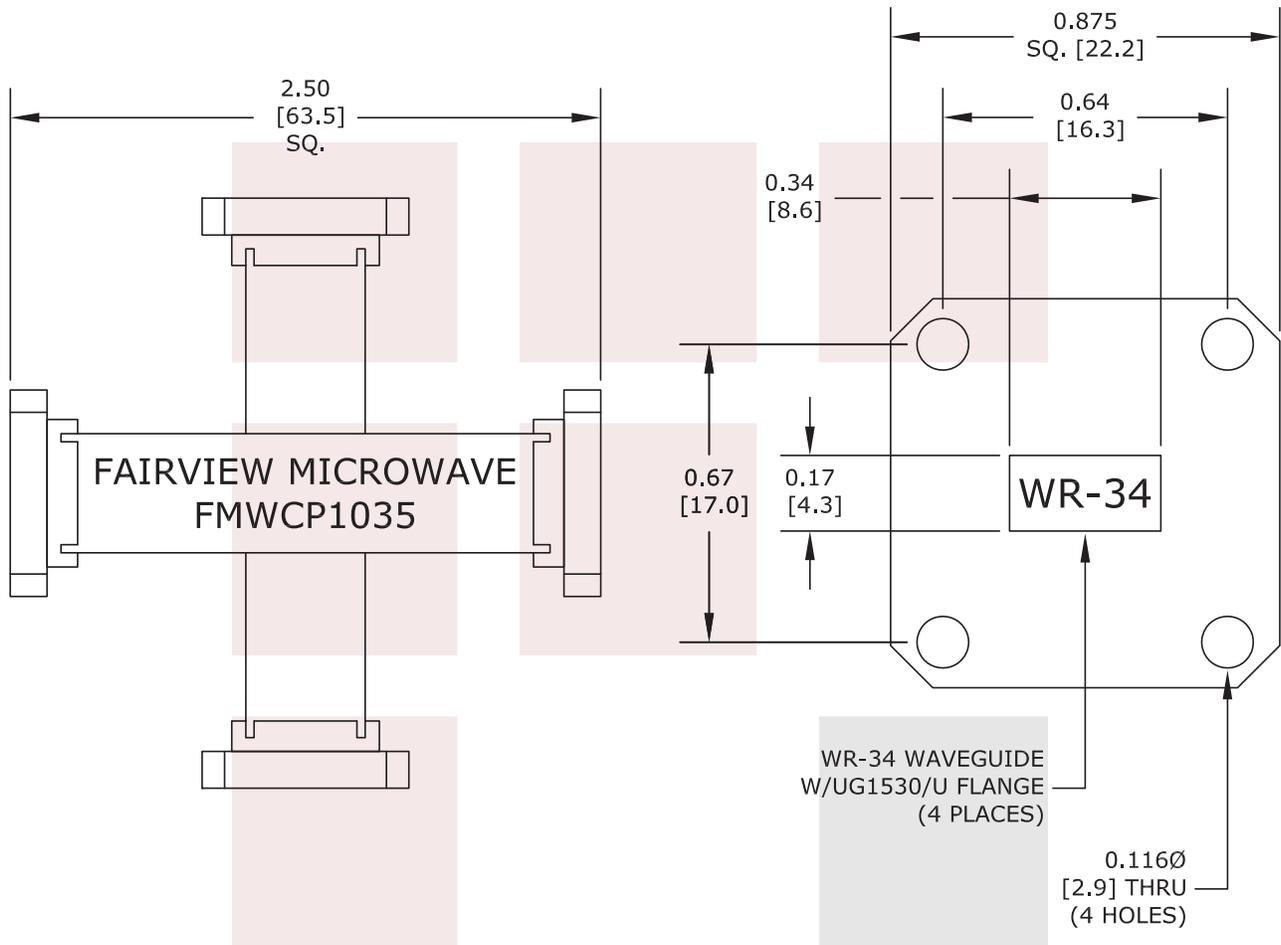


20 dB WR-34 Waveguide Crossguide Coupler With UG-1530/U Square Cover Flange And None Coupled Port, 22 GHz to 33 GHz from Fairview Microwave is in-stock and available to ship same-day. All of our RF/microwave products are available off-the-shelf from our ISO 9001:2008 certified facilities in Allen, Texas. Fairview Microwave is RF on-demand.

For additional information on this product, please click the following link: [20 dB WR-34 Waveguide Crossguide Coupler With UG-1530/U Square Cover Flange And None Coupled Port, 22 GHz to 33 GHz FMWCP1035](http://www.fairviewmicrowave.com/wr-34-20-db-waveguide-crossguide-coupler-ug1530-square-none-fmwcp1035-p.aspx)

URL: <http://www.fairviewmicrowave.com/wr-34-20-db-waveguide-crossguide-coupler-ug1530-square-none-fmwcp1035-p.aspx>

The information contained in this document is accurate to the best of our knowledge and representative of the part described herein. It may be necessary to make modifications to the part and/or the documentation of the part, in order to implement improvements. Fairview Microwave reserves the right to make such changes as required. Unless otherwise stated, all specifications are nominal. Fairview Microwave does not make any representation or warranty regarding the suitability of the part described herein for any particular purpose, and Fairview Microwave does not assume any liability arising out of the use of any part or documentation.



FAIRVIEW MICROWAVE INC. ALLEN, TX 75013 WWW.FAIRVIEWMICROWAVE.COM		NOTES: 1. UNLESS OTHERWISE SPECIFIED ALL DIMENSIONS ARE NOMINAL. 2. ALL SPECIFICATIONS ARE SUBJECT TO CHANGE WITHOUT NOTICE AT ANY TIME. 3. DIMENSIONS ARE IN INCHES [mm].			
TITLE 20 dB WR-34 Waveguide Crossguide Coupler With UG-1530/U Square Cover Flange And None Coupled Port, 22 GHz to 33 GHz		DWG NO FMWCP1035		CAGE CODE 3FKR5	
CAD FILE	030916	SHEET	SCALE	N/A	SIZE A 2233