

Waveguide Transition With WR-90 UG-39/U Square Cover Flange to WR-75 Square Cover Flange in **3 Inch Length**

The FMWTS1004 is part of Fairview Microwave's family of Waveguide Transitions (also sometimes called waveguide adapters) used as a means of propagating RF/ Microwave energy from one waveguide size to another. The FMWTS1004 allows the waveguide to change from a WR-90 waveguide (using a UG-39/U flange) to a WR-75 waveguide (using a Square Cover flange).

Electrical Specifications

Description	Min	Тур	Max Un	its
VSWR		1.08:1		
chanical Speci Size Length	fications	3 in [76.2 mm]		
Description	Flange 1	Waveguide	Flange 2	2
Designation	UG-39/U	WR-90 to WR-75	5 None	
Flange Type	Square Cover		Square Cove	er

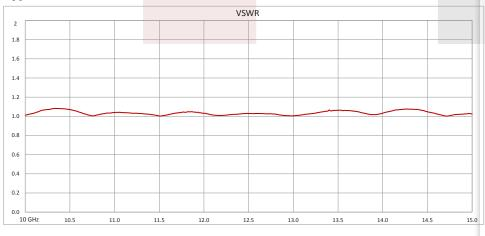
Compliance Certifications (visit www.FairviewMicrowave.com for current

document) **RoHS** Compliant Yes **REACH** Compliant 12/17/2015

Plotted and Other Data

- Notes:
- Typical VSWR data taken with load

Typical Performance Data





Features:

- Transitions from WR-90 to WR-75 waveguide
- WR-90 waveguide UG-39/U flange
- WR-75 waveguide Square Cover flange
- Painted finish

Applications:

- Radar Systems
- · Military and Space
- Wireless Radio Systems
- Telecom Infrastructure
- Communication Systems
- R&D Labs
- Microwave Radio Systems

Fairview Microwave 1130 Junction Dr. #100 Allen, TX 75013 Tel: 1-800-715-4396 / (972) 649-6678 Fax: (972) 649-6689 www.fairviewmicrowave.com sales@fairviewmicrowave.com

REV 1.0 Page 1 of 3 Copyright © 2016

FMWTS1004 DATA SHEET






Waveguide Transition With WR-90 UG-39/U Square Cover Flange to WR-75 Square Cover Flange in 3 Inch Length from Fairview Microwave is in-stock and available to ship same-day. All of our RF/microwave products are available off-the-shelf from our ISO 9001:2008 certified facilities in Allen, Texas. Fairview Microwave is RF on-demand.

For additional information on this product, please click the following link: Waveguide Transition With WR-90 UG-39/U Square Cover Flange to WR-75 Square Cover Flange in 3 Inch Length FMWTS1004

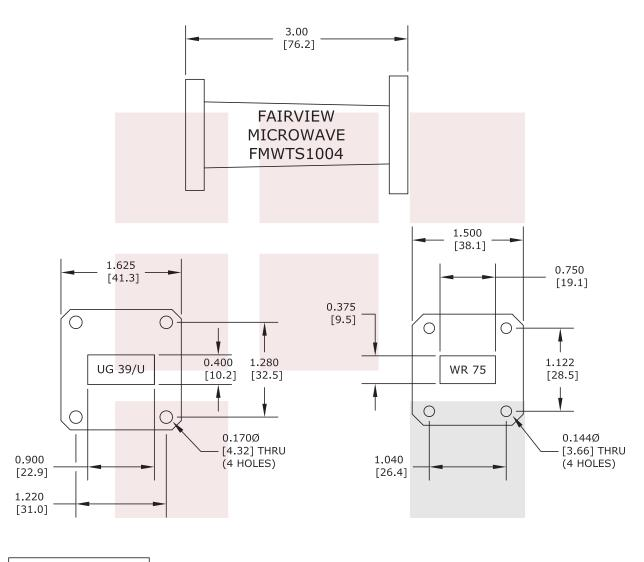
URL: http://www.fairviewmicrowave.com/waveguide-transition-wr90-ug39-square-wr75-square-fmwts1004-p.aspx



1130 Junction Dr. #100 Allen, TX 75013 | Tel: 1-800-715-4396 / (972) 649-6678 / Fax: (972) 649-6689







STANDARD TOLERANCES .X ±0.2 .XX ±0.1 .XXX ±0.05

*STANDARD TOLERANCES APPLY ONLY TO DIMENSIONS IN INCHES

FAIRVIEW MICROWAVE INC.	NOTES: 1. UNLESS OTHERWISE SPECIFIED ALL DIMENSIONS ARE NOMINAL. 2. ALL SPECIFICATIONS ARE SUBJECT TO CHANGE WITHOUT NOTICE AT ANY TIME. 3. DIMENSIONS ARE IN INCHES [mm].					
™ Waveguide Transition With WR-90 UG-39/U Square	DWG NO FMWTS1004			CAGE CODE 3FKR5		
Cover Flange to WR-75 Square Cover Flange in 3 Inch Length	CAD FILE 010816	SHEET	SCALE	E N/A	SIZE A	2233

1130 Junction Dr. #100 Allen, TX 75013 | Tel: 1-800-715-4396 / (972) 649-6678 / Fax: (972) 649-6689