



FM1WAN028-10KF

Features

- 26.5 GHz to 40 GHz
- · WR-28 Waveguide Band
- · 10 dBi Nominal Gain

Applications

- · Antenna Measurements
- · Wireless Communication
- · Laboratory Use
- · Microwave Radio Systems

- · 2.92mm Female Connector
- Ruggedized Aluminum Cage-Style Mount
- Integrates with Positioning Systems
- · Radome Testing
- · Automotive Antenna Test Solutions
- · Radar Cross Section
- · Satellite Antenna Testing

Description

The FM1WAN028-10KF standard gain horn antenna with integrated cage-style mount (also known as waveguide horn) from Fairview Microwave is part of our comprehensive selection of waveguide antennas. The cage-style mount is a ruggedized aluminum mounting solution that integrates with test and measurement positioning systems, ensuring precise alignment and protection of the antenna. This standard gain horn is mated with a WR-28 to 2.92mm Female waveguide to coaxial adapter and operates from 26.5 GHz to 40 GHz.

Our FM1WAN028-10KF standard gain horn antenna with integrated cage-style mount has a nominal gain of 10 dBi with a Horizontal and Vertical HPBW (Half Power Beam Width) of 52.1 and 51.6 degrees respectively. Fairview Microwave's 2.92mm Female to WR-28 standard gain horns are available in 10, 15 and 20 dBi models with pyramidal shape and connectorized input.

Waveguide antennas, such as the FM1WAN028-10KF are used in a wide variety of applications due to the high-power handling capability, low loss, high directivity, and near constant electrical performance. Our WR-28 waveguide antennas with 2.92mm Female interface is part of over 40,000 RF, microwave and millimeter wave components from Fairview Microwave available worldwide and ship same day.

Configuration

Design Coaxial Interface WR-28

2.92mm Female

Electrical Specifications

Description	Minimum	Typical	Maximum	Units
Frequency Range	26.5		40	GHz
Waveguide Standard Gain Horn		10		
Gain		_		
Horizontal Half Power Beam Width		52.1		Degrees
Vertical Half Power Beam Width		51.6		Degrees

Mechanical Specifications

Size

 Length
 3.15 in [80.01 mm]

 Width
 3.15 in [80.01 mm]

 Height
 3.72 in [94.49 mm]

 Weight
 0.779 lbs [353.35 g]





FM1WAN028-10KF

RF Connector

Type 2.92mm Female

Waveguide Interface

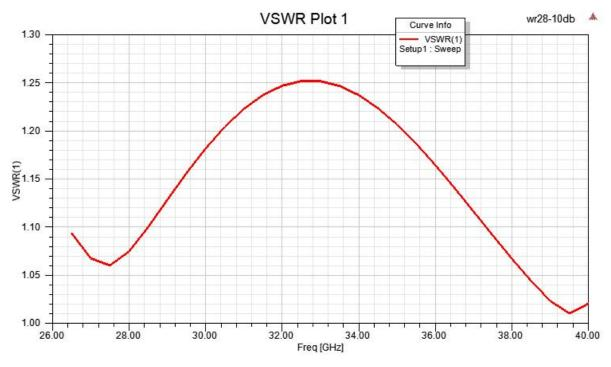
Waveguide Size WR-28

Compliance Certifications (see product page for current document)

Plotted and Other Data

Notes:

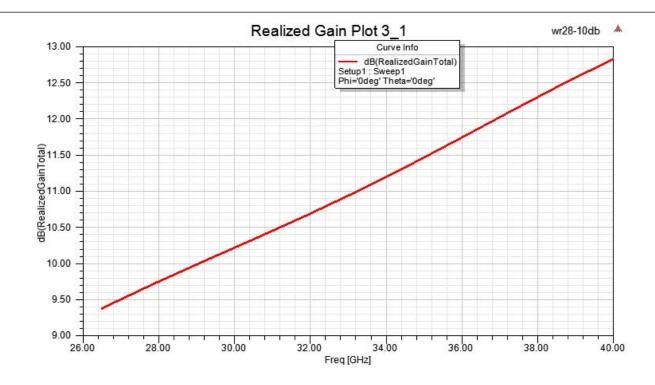
Typical Performance Data







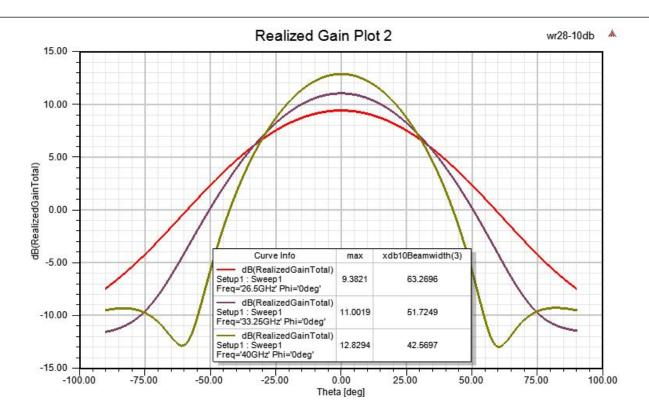
FM1WAN028-10KF







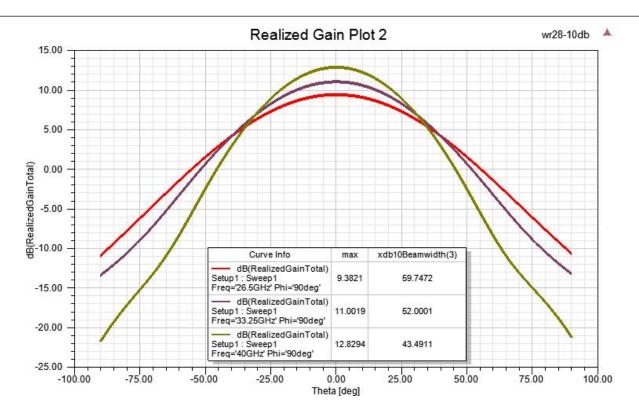
FM1WAN028-10KF







FM1WAN028-10KF



WR-28 Standard Gain Horn with 10 dBi gain, 2.92mm Female connector, Integrated Cage-Style Mount from Fairview Microwave is in-stock and available to ship same-day. All of our RF/microwave products are available off-the-shelf from our ISO 9001:2008 certified facilities in Lewisville, Texas. Fairview Microwave is RF on-demand.

For additional information on this product, please click the following link: WR-28 Standard Gain Horn with 10 dBi gain, 2.92mm Female connector, Integrated Cage-Style Mount FM1WAN028-10KF

URL: https://www.fairviewmicrowave.com/wr-28-standard-gain-horn-with-10-dbi-gain-2.92mm-female-connector-integrated-cage-style-mount-fm1wan028-10kf-p.aspx

The information contained within this document is accurate to the best of our knowledge and representative of the part described herein. It may be necessary to make modifications to the part and/or the documentation of the part in order to impliment improvements. Fairview Microwave reserves the right to make such changes as required. Unless otherwise stated, all specifications are nominal. Fairview Microwave does not make any representation or warranty regarding the suitability of the part described herein for any particular purpose, and Fairview Microwave does not assume liability arising out of the use of any part or document.

