



Slide-On BMA Jack 2 Hole Flange to Slide-On BMA Jack 2 Hole Flange Cable LMR-100 Coax

The BMA jack slide-on 2 hole flange to BMA jack slide-on 2 hole flange cable using LMR-100 coax, part number FMCA1635, from Fairview Microwave is instock and ships same day. This Fairview BMA to BMA cable assembly has a jack to jack gender configuration with 50 ohm flexible LMR-100A-PVC coax. Fairview Microwave's flexible RF cable assemblies are ideal for applications where tight bends and continual flexure are required. The FMCA1635 BMA jack to BMA jack cable assembly operates to 5.8 GHz. Our RF cable assembly with BMA 2 hole flange interface allows designers to create external connections on their product enclosures, and can be used in a variety of other rack mount and panel mount applications. The double shielding of this Fairview cable assembly provides excellent shielding effectiveness of better than 90 dB.

Custom versions of most RF cable assemblies can be built and shipped same day. Custom cable assembly lengths can be obtained by specifying the desired length on the web site at time of order or by contacting a sales representative. Other RF cable assembly value added services including connector orientation or clocking, heat shrink booting and labeling are also available. RF testing can also be performed to document the electrical performance of your cable assembly.

Electrical Specifications

Description	Min	Т	ур	Max	ι	Jnits	
Frequency Range	DC			5.8		GHz	
VSWR				1.4:1			
Return Loss				15.56		dB	
Velocity of Propagation		6	56			%	
RF Shielding	90					dB	
Group Delay		1.54	[5.05]		ns/f	t [ns/m]]
Capacitance		30.8 [101.05	5]	pF/f	t [pF/m]]
Inductance		0.077	[0.25]	uH/f	t [uH/m]
DC Resistance Inner Conductor		81 [265.75]		Ω/1000ft [Ω/Km]			
DC Resistance Outer Cor	nductor	9.5 [31.17]		Ω/100	0ft [Ω/Kr	m]
Jacket Spark				2,000	\	/rms	

Performance by Frequency

Description	F1	F2	F3	F4	F5	Units
Frequency	0.25	0.5	1	2.5	5.8	GHz
Insertion Loss (Typ.)	0.12	0.17	0.24	0.4	0.64	dB/ft
	0.39	0.56	0.79	1.31	2.1	dB/m

Electrical Specification Notes:

Insertion Loss does not include the loss of the connectors. Insertion Loss is estimated as 0.1 dB per connector.

Mechanical Specifications

Cable Assembly Diameter

0.75 in [19.05 mm]



Configuration:

- Slide-On BMA Jack 2 Hole Flange
- Slide-On BMA Jack 2 Hole Flange
- LMR-100A-PVC

Features:

- Max Frequency 5.8 GHz
- Shielding Effectivity > 90 dB
- 66% Phase Velocity
- · Double Shielded
- PVC Jacket

Applications:

- General Purpose
- · Laboratory Use
- Rack and Panel
- BMA Cable RF Backplanes
- Phased Array Interconnects
- High Speed Switching Networks
- Blind Mate BMA Test

Fairview Microwave 301 Leora Ln., Suite 100 Lewisville, TX 75056 Tel: 1-800-715-4396 / (972) 649-6678 Fax: (972) 649-6689 www.fairviewmicrowave.com

sales@fairviewmicrowave.com





Cable

Cable Type Impedance Inner Conductor Type

Inner Conductor Material and Plating

Dielectric Type Number of Shields Shield Layer 1 Shield Layer 2 Jacket Material

Jacket Diameter

One Time Minimum Bend Radius

Repeated Minimum Bend Radius Bending Moment Flat Plate Crush

Tensile Strength

LMR-100A-PVC 50 Ohms Solid

Copper Clad Steel

PΕ 2

> Aluminum Tape Tinned Copper Braid

PVC, Black

0.11 in [2.79 mm]

0.25 in [6.35 mm] 1 in [25.4 mm] 0.1 lbs-ft [0.14 N-m] 10 lbs/in [0.18 Kg/mm] 15 lbs [6.8 Kg]

Connectors

Connector 1	Connector 2		
BMA Jack	BMA Jack		
2 Hole Flange	2 Hole Flange		
50 Ohms	50 Ohms		
Slide-On	Slide-On		
Beryllium Copper, G	old Beryllium Copper, Gold		
PTFE	PTFE		
ng Beryllium Copper, G	old Beryllium Copper, Gold		
Brass, Tri-Metal	Brass, Tri-Metal		
	BMA Jack 2 Hole Flange 50 Ohms Slide-On Beryllium Copper, G PTFE ng Beryllium Copper, G		

Mechanical Specification Notes:

Environmental Specifications

Temperature

Operating Range

-40 to +85 deg C

Compliance Certifications (see product page for current document)

Plotted and Other Data

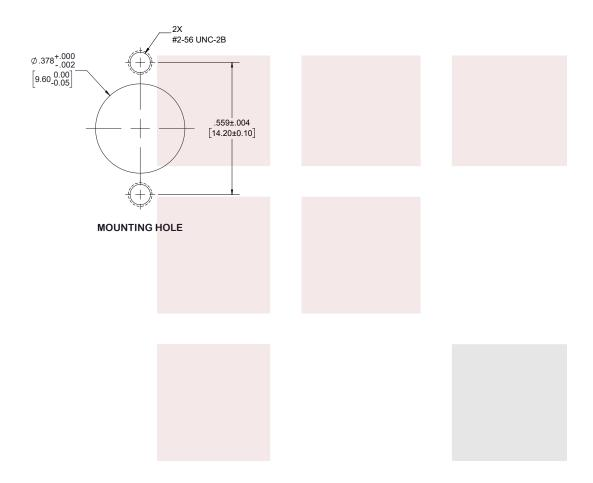
Notes:

^{*}All cable assemblies have a length tolerance of 1.5% or $\pm 3/8$ ", whichever is greater.





Typical Performance Data



How to Order

Example: FMCA1635-12 = 12 inches long cable

FMCA1635-100cm = 100 cm long cable






Slide-On BMA Jack 2 Hole Flange to Slide-On BMA Jack 2 Hole Flange Cable LMR-100 Coax from Fairview Microwave has same day shipment for domestic and International orders. Our RF, microwave and fiber optic products maintain a 99% availability and are part of the broadest selection in the industry.

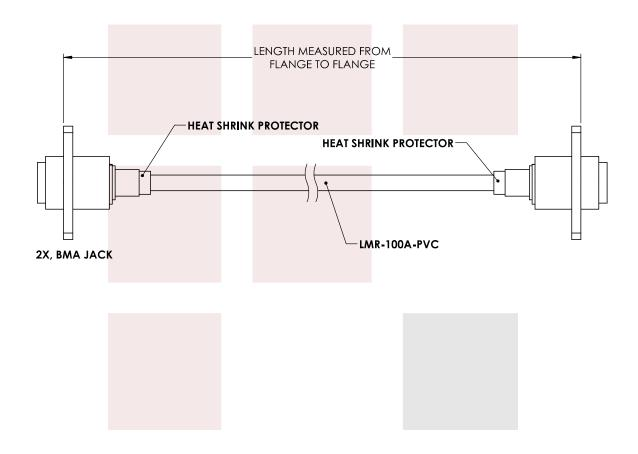
Click the following link to obtain additional part information: Slide-On BMA Jack 2 Hole Flange to Slide-On BMA Jack 2 Hole Flange Cable LMR-100 Coax FMCA1635

URL: https://www.fairviewmicrowave.com/bma-jack-bma-jack-cable-lmr100-coax-fmca1635-p.aspx









STANDARD TOLERANCES
.X ±0.2
.XX ±0.01
.XXX ±0.005

*STANDARD TOLERANCES APPLY ONLY TO DIMENSIONS IN INCHES

FAIRVIEW MICROWAVE INC. ALLEN, TX 75013 WWW.FAIRVIEWMICROWAVE.COM	NOTES: 1. UNLESS OTHERWISE SPECIFIED ALL DIMENSIONS ARE NOMINAL. 2. ALL SPECIFICATIONS ARE SUBJECT TO CHANGE WITHOUT NOTICE AT ANY TIME. 3. DIMENSIONS ARE IN INCHES [mm].					
Slide-On BMA Jack 2 Hole Flange to Slide-On BMA Jack 2 Hole Flange Cable LMR-100 Coax	DWG NO FMCA1635			CAGE CODE 3FKR5		
	CAD FILE 12/26/17	SHEET	SCAL	LE N/A SIZE A	CN2245	