

FMCA2776-150CM DATA SHEET

N Male to N Male Right Angle Cable in 150 CM Length Using RG223 Coax

The type N male to RA type N male cable using RG223 coax, part number FMCA2776-150CM, from Fairview Microwave is in-stock and ships same day. This Fairview type N to type N cable assembly has a male to male gender configuration with 50 ohm flexible RG223 coax. Fairview Microwave's flexible RF cable assemblies are ideal for applications where tight bends and continual flexure are required. The FMCA2776-150CM type N male to type N male cable assembly operates to 1 GHz. The right angle type N interface on the RG223 cable allows for easier connections in tight spaces. The double shielding of this Fairview cable assembly provides excellent shielding effectiveness.

Custom versions of most RF cable assemblies can be built and shipped same day. Custom cable assembly lengths can be obtained by specifying the desired length on the web site at time of order or by contacting a sales representative. Other RF cable assembly value added services including connector orientation or clocking, heat shrink booting and labeling are also available. RF testing can also be performed to document the electrical performance of your cable assembly.

Electrical Specifications

Min	Тур	Max	Units
DC		1,000	MHz
		1.4:1	
	66		%
	30.8 [10	1.05]	pF/ft [pF/m]
		1,500	Vrms
	DC	DC 66	DC 1,000 1.4:1 66 30.8 [101.05]

Performance by Frequency

Description	F1	F2	F3	F4	F5	Units
Frequency	50	100	250	500	1,000	MHz
Insertion Loss (Typ.)	0.4	0.5	0.61	0.75	0.96	dB/ft
	1.31	1.64	2	2.46	3.15	dB/m

Electrical Specification Notes:

The Insertion Loss data above is based on the performance specifications of the coax cable and connectors used in this assembly. The Insertion Loss includes an estimated insertion loss of 0.1 dB for the straight connector and 0.2 dB for the right angle connector.

Mechanical Specifications

Cable Assembly Length* Weight

Cable

Cable Type Impedance Inner Conductor Type Inner Conductor Material and Plating Dielectric Type 59.06 in [150.01 cm] 0.3476 lbs [157.67 g]

RG223 50 Ohms Solid Copper, Silver PE



Configuration:

- N Male
- N Male Right Angle
- RG223

Features:

- Max Frequency 1 GHz
- 66% Phase Velocity
- Double Shielded
- PVC Jacket

Applications:

- General Purpose
- Laboratory Use

Fairview Microwave 301 Leora Ln., Suite 100 Lewisville, TX 75056 Tel: 1-800-715-4396 / (972) 649-6678 Fax: (972) 649-6689 www.fairviewmicrowave.com sales@fairviewmicrowave.com Fairview Microwave

an INFINIT[©] brand




Number of Shields Shield Layer 1 Shield Layer 2 Jacket Material Jacket Diameter 2 Silver Plated Copper Braid Silver Plated Copper Braid PVC, Black 0.209 in [5.31 mm]

Repeated Minimum Bend Radius

1 in [25.4 mm]

Connectors

Description	iption Connector 1		Connector 2		
Туре	N Male		N Male		
Specification	MIL-STD-	348A	MIL-STD-34	8A	
Impedance	50 Ohr	ns	50 Ohms	50 Ohms	
Mating Cycles			500		
Contact Material & Plating	Brass, G	old	Brass, Gold	k	
Contact Plating Spec.			30 µin minim	um	
Dielectric Type	Teflor	า	PTFE		
Body Material & Plating	Brass, Tri-Metal		Brass, Nicke	el	
Body Plating Spec.		100 µin minim	num		
Coupling Nut Material & Plating Brass, Tri-Metal		Brass, Nicke	el		
Hex Size	18 mr	n			
Torque	9 in-lbs 1.02 Nm		1		



Example: FMCA2776-12 = 12 inches long cable FMCA2776-100cm = 100 cm long cable

301 Leora Ln., Suite 100, Lewisville, TX 75056 | Tel: 1-800-715-4396 / (972) 649-6678 / Fax: (972) 649-6689






N Male to N Male Right Angle Cable in 150 CM Length Using RG223 Coax from Fairview Microwave has same day shipment for domestic and International orders. Our RF, microwave and millimeter wave products maintain a 99% availability and are part of the broadest selection in the industry.

Click the following link to obtain additional part information: N Male to N Male Right Angle Cable in 150 CM Length Using RG223 Coax FMCA2776-150CM

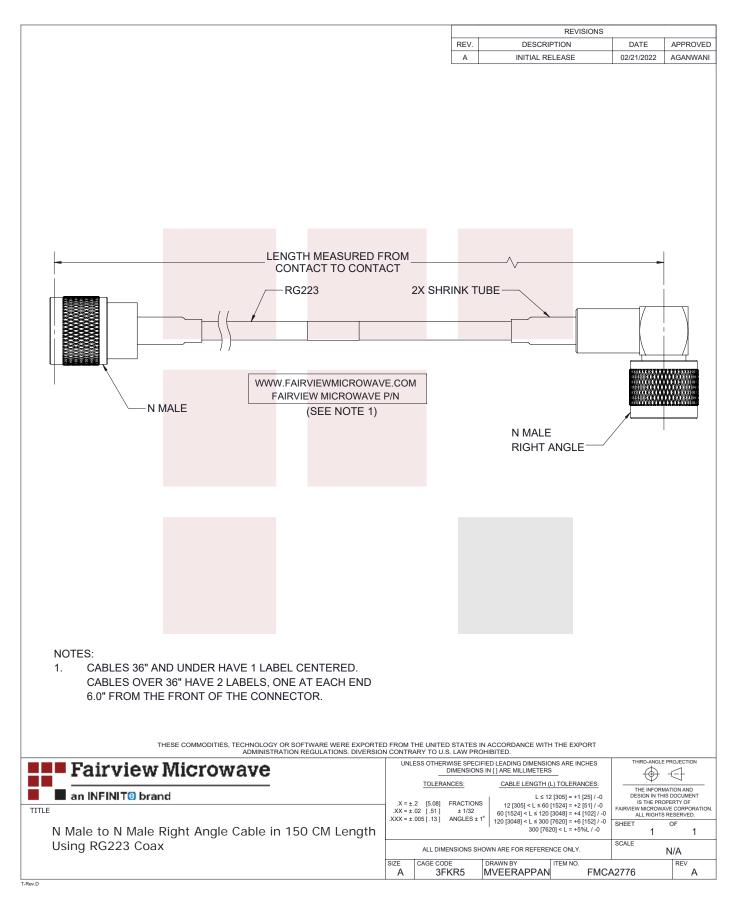
URL: https://www.fairviewmicrowave.com/n-male-to-ra-n-male-cable-rg223-coax-in-150-cm-and-rohs-fmca2776-150cm-p.aspx

The information contained in this document is accurate to the best of our knowledge and representative of the part described herein. It may be necessary to make modifications to the part and/or the documentation of the part, in order to implement improvements. Fairview Microwave reserves the right to make such changes as required. Unless otherwise stated, all specifications are nominal. Fairview Microwave does not make any representation or warranty regarding the suitability of the part described herein for any particular purpose, and Fairview Microwave does not assume any liability arising out of the use of any part or documentation.









301 Leora Ln., Suite 100, Lewisville, TX 75056 | Tel: 1-800-715-4396 / (972) 649-6678 / Fax: (972) 649-6689