

r End Launch Solder/

2.92mm Female PCB Connector End Launch Solder/ Solder (Captive Contact) Attachment Removable End Launch, 0.35 Width

2.92mm jack removable end launch PCB connector, part number FMCN1335, from Fairview Microwave is in-stock and ships same day. This 2.92mm solderless edge launch connector operates to a maximum frequency of 40 GHz and offers outstanding VSWR of 1.15:1. The low-profile, 0.350 inch square connector body saves substrate space, supporting increased signal density for chip evaluations, SERDES and millimeter wave applications.

Fairview's 2.92mm solderless end launch PCB connector FMCN1335 datasheet specifications and outline drawing are shown in this PDF below. Our extensive offering of RF, microwave and millimeter wave connectors allows designers to configure and customize their signal connections however they like. From delivering increased data rates, signal integrity, or test fixtures, Fairview Microwave has the right PCB edge launch connector solutions to meet your needs. Fairview Microwave also has the expertise to build your custom cable assemblies for you and ship them same-day.

Electrical Specifications

Description	Min	Тур	Max	Units
Frequency Range	DC		40	GHz
VSWR			1.15:1	
Insertion Loss			0.12	dB
Operating Voltage (AC)			650	Vrms

Performance by Frequency

Description	F1	F2	F3	F4	F5	Units
Freq. Range	DC to 18	18 to 40				GHz
VSWR, Max	1.1: <mark>1</mark>	1.15:1				

Electrical Specification Notes:

Actual VSWR performance is largely dependent on circuit board design. For optimal results, the connector and circuit launch geometry should be modeled using Electromagnetic Simulation tools.

Mechanical Specifications

Size	
Length	0.599 in [15.21 mm]
Width/Dia.	0.35 in [8.89 mm]
Height	0.321 in [8.15 mm]
Weight	0.013 lbs [5.9 g]

Material Specifications

Description	Material	Plating
Contact	Beryllium Copper	Gold ASTM B488
Insulation	PCTFE	
Outer Conductor	Steel	



FMCN1335

Configuration:

- Standard 2.92mm Female Standard Connector
- 50 Ohms
- Straight Body Geometry
- End Launch Interface Type
- Solder/Solder (Captive Contact Attachment

Features:

- Operating Frequency of 40 GHz Max.
- Excellent VSWR of 1.15:1
- Gold Plated Beryllium Copper Contact
- Contact plating according to ASTM B488
- Solder or Solderless PCB Contact
- Narrow 0.35 form factor
- Reusable end launch installation

Applications:

- General Purpose Test
- PCB Applications
- Signal Integrity Measurement
- Coplanar Edge Launches
- Chip Evaluations
- 28 Gbps SERDES
- End Launch Test Fixtures
- Substrate Measurements

Fairview Microwave 301 Leora Ln., Suite 100 Lewisville, TX 75056 Tel: 1-800-715-4396 / (972) 649-6678 Fax: (972) 649-6689 www.fairviewmicrowave.com sales@fairviewmicrowave.com





Body	Brass	Nickel AMS 2404B		
Mechanical Specification Launch Pin is Gold Plate				
Environmental Specific Temperature Operating Range		5 to +165 deg C		
Compliance Certifications (see product page for current document)				
Plotted and Other Dat Notes:	a			



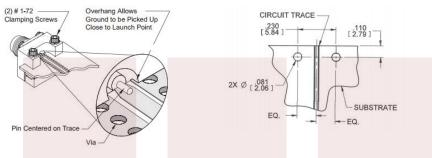


Assembly Instruction

End Launch Connectors - Installation Procedure

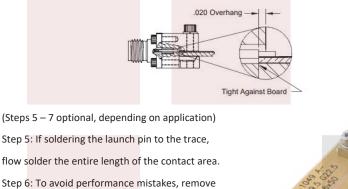
Step 1: Mount the end launch connector, FMCN1335, in the desired position on the board.

Step 2: Center the connector on the trace.



Step 3: Verify that the transition block is secured on the board.

Step 4: Tighten the 1-72 mounting screws to your boards suggested torque or until the connector is secure.



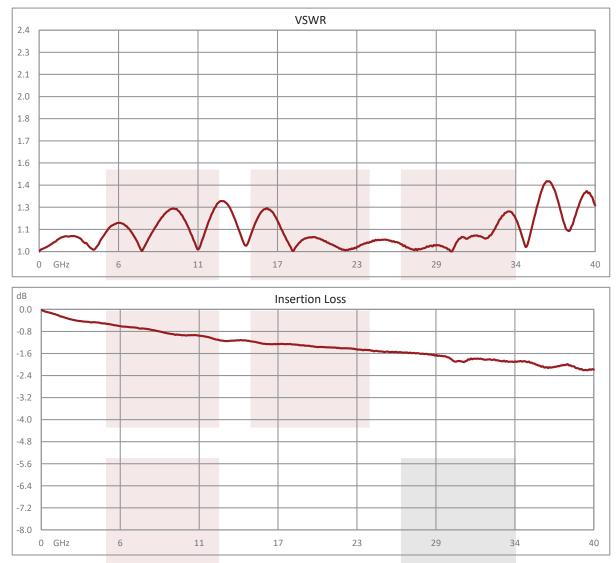
excess solder.

Step 7: Clean any residue from around the solder joint.









Typical Performance Data

2.92mm Female PCB Connector End Launch Solder/Solder (Captive Contact) Attachment Removable End Launch, 0.35 Width from Fairview Microwave is in-stock and available to ship same-day. All of our RF/microwave products are available off-the-shelf from our ISO 9001:2008 certified facilities in Allen, Texas. Fairview Microwave is RF on-demand.

For additional information on this product, please click the following link: 2.92mm Female PCB Connector End Launch Solder/Solder (Captive Contact) Attachment Removable End Launch, 0.35 Width FMCN1335

URL: https://www.fairviewmicrowave.com/2.92mm-female-end-launch-pcb-connector-fmcn1335-p.aspx

The information contained in this document is accurate to the best of our knowledge and representative of the part described herein. It may be necessary to make modifications to the part and/or the documentation of the part, in order to implement improvements. Fairview Microwave reserves the right to make such changes as required. Unless otherwise stated, all specifications are nominal. Fairview Microwave does not make any representation or warranty regarding the suitability of the part described herein for any particular purpose, and Fairview Microwave does not assume any liability arising out of the use of any part or documentation.





